Costs of Curating Archeological Collections: A Study of Repository Fees in 2002 and 1997/98

Studies in Archeology and Ethnography #1

S. Terry Childs and Karolyn Kinsey Archeology and Ethnography Program National Center for Cultural Resources National Park Service, Washington, DC 2003

Introduction

Over two decades ago, it was argued that "...there is a critical need for the acceptance of responsibility, the development of guidelines, and the realistic assessment of costs for adequate curation of archaeological collections in the United States." (Marquardt et al. 1982:409). A curation crisis was developing at that time due to a sharp increase in federal- and state-mandated archeological projects. The collections and associated documentation which resulted often received inadequate care, storage, documentation, and accessibility for a variety of reasons (see also Ford 1977; Lindsay et al. 1979, 1980; Marquardt 1977). Notably, however, archeological collections and records are included within the legal definition of "archeological resources" in the United States and have been a matter of public interest and concern since the mid-19th century (McManamon 1996).

The question now becomes in 2003: have constructive steps been taken to tackle this "curation crisis" or has it continued to grow? Evidence shows that some steps are being taken to improve the care of archeological collections and associated documentation for the long-term, while the constant influx of new collections continues (Childs 1996; Sullivan and Childs 2003). Although there still are some education issues related to broad acceptance of responsibility by archeologists, the promulgation in 1990 of the federal regulations entitled "Curation of Federally-Owned and Administered Archeological Collections" (<u>36 CFR Part 79</u>) has helped considerably. These regulations provide important standards, procedures, and guidelines for the effective curation of collections generated by public projects. Many states have adopted similar standards and guidelines for collections resulting from state-mandated projects.

Another significant step has been the adoption of fee structures at many repositories across the U.S. in order to fund high-quality care and management of incoming archeological collections that meet professional and federal standards. In fact, the significant increase in the standards of professional museum practice, as well as those in 36 CFR 79, may be a contributing factor to the introduction and need for curation fees in recent years.

For years, many repositories provided various free services, including storage and cataloging, to government and state agencies. These services were often offered in an informal exchange for access to and use of the collections for museum and university exhibit, research, and public education programs. Government agencies, on the other hand, own and are responsible for archeological collections recovered from federal lands, yet often do not have repositories and/or staff to provide for their long-term care. Sometimes, these agencies approach a repository to curate collections that do not fit within its scope of collections and, therefore, would not contribute to its research and interpretation programs. In other cases, a collection may be offered that fits an institution's mission statement and scope of collection, but requires a prohibitive monetary investment to process, catalog, and care for it over the long term. Many university museums, state museums, historical societies, and local museums are finding that they can no longer afford to provide the most basic curatorial services for free, yet struggle with how to develop an appropriate fee structure for collections they do not own.

Another factor in the curation crisis relates to the fact that archeologists and project managers often have not adequately budgeted for two key stages in the long-term care of the collections they create (<u>Childs and Corcoran</u> 2000). First, they have not adequately budgeted for archival quality bags, boxes, and labels to be used once a collection is analyzed and cataloged. Second, they have not budgeted for long-term care by a repository designated in the scope of work, project statement, permit, and/or grant proposal. Some remedies, fortunately, have been put in place to tackle this problem. Many repositories now have a collections acceptance policy, which identifies the supplies needed to properly package a submitted collection, both the artifacts and associated documents. With this information, it is much easier for the project manager to budget for the first phase of collections care. We hope that this study on curation fees also provides archeologists and project managers with both a greater appreciation of the costs involved in long-term curation and comparative information from which a budget can be derived.

This report provides data and trends from two informal, yet systematic surveys on the adoption and use of curation fees across the United States. The first was conducted in 1997 and partially updated in 1998. The second occurred in the fall of 2002. The original goal was to better understand the introduction of curation fees nationwide, the variations in fee structure, and the criteria used to generate a fee structure. This goal did not change in 2002, but a second goal was added – to gather data, usually from the same repositories that responded in 1997/98, that would elucidate trends in the costs of curation across the United States. Certainly this study is not exhaustive, but it does examine the most comprehensive sample of data compiled to date on this topic.

Study Participants

The repositories contacted to participate in the 1997/98 study were selected from several sources. One was the list of respondents to the 1994 Survey of Federally-Associated Collections Housed in Non-Federal Institutions conducted by the Department of the Interior <u>Museum Property Program</u> in cooperation with the Interagency Federal Collections Working Group (now called the <u>Interagency Federal Collections Alliance</u>). Of particular interest were those institutions that reported holding significant archeological collections. Another source was the list of participants at the 1996 conference entitled "Partnership Opportunities for Federally-Associated Collections" held in Berkeley, CA. The issue of curation costs was discussed loudly at that conference without the benefit of any background data. The 1996-97 American Anthropological Association Guide to Departments of Anthropology also was consulted for educational institutions with archeological collections housed in university or college museums. The 2002 informal survey solicited input from many of the 1997/98 respondents, while word-of-mouth was used to identify other possible participants across all fifty states and the District of Columbia.

The 2002 survey was conducted from August through November 2002. Phone calls and emails were used to contact 120 institutions and over 93% graciously responded. The response rate was considerably more than expected and considerably more than 1997/98. Many participants expressed interest in our results and several reflected on how they used the 1997/98 results. Each responding repository also granted permission to use their data in this and other reports. No institutions were hesitant to provide dollar figures on their fee structures, although some are in the process of changing their fees.

Some repositories, although quite willing to respond, were not used in the final compilation and analysis of data in 1997/98. These included respondents that: 1) did not have facilities to curate archeological collections; 2) were not accepting collections at the time; and 3) did not curate archeological collections. In 2002, although there were no repositories that met criteria #1 and #3, there were three that met #2. The latter are included in the report since they present unique circumstances and were accepting collections in 1997/98.

Many of the respondents who are included are university or university-associated repositories, some of which (6 [9%]) curate only collections created by their own staff. These latter institutions are included in order to examine the full range of variation of repositories that curate archeological collections and make them accessible for research, heritage activities, and interpretation. As discussed below, a significant number of university-related institutions charge fees. Several state institutions, as well, curate only collections from that state and may or may not charge fees. Private or city-owned institutions are also included and may or may not charge fees.

Curatorial Fee Structures for Artifact Collections in 2002

Whether or not a repository charges a fee to house and care for an archeological collection, they usually have standards or requirements for accepting a collection. These may include specifications for labeling, boxing, and storage, as well as for associated documentation and cataloging. If an agency or organization requesting curation does not meet the requirements, they may have to pay a processing fee or be denied acceptance. An institution also most often accepts a collection in accordance with its mission, scope of collections, and acquisition policies. Finally, unlike standard practices of past decades, acceptance now almost always involves a written agreement that specifies collection ownership and the responsibilities of all parties involved.

The responses from 112 repositories are used in this report. Figure 1 is a lengthy chart that provides comparative fee data for artifacts and documents in 1997/98 and 2002. Forty-two (38%) of the repositories do not charge fees, although one accepts monetary donations. Importantly, five (12%) of the 42 are considering charging curation fees in the near future, including two of 13 (15%) that were considering doing so in 1997/98. The other 70 (63%) respondents charge fees, primarily to federal and state agencies, private firms who have contracted a legal obligation to provide collections storage and care, usually "in perpetuity", and some non-profit organizations. The repositories rarely own the collections for which they assess fees, which is the primary reason why they must charge for curatorial services. How can they afford to spend scarce resources on collections they do not own?

A significant sub-group of respondents are public university or university-related repositories; these constitute 64 or 58% of the total sample. Twenty (31%) of these do not assess fees, but 2 (1%) are considering doing so. This is a notable drop from 1997/98 when 7 or 30% of the university-related repositories without fees were considering establishing a fee structure. One repository accepts monetary donations. Six (9%) curate only their own collections and do not accept collections from others. One slightly decreased their 1997/98 fees, but will probably increase fees at some point due to lack of space. Two stopped charging fees and accepting new collections in 2001 and 2002 because of lack of space and lack of support from the university administration. One institution has no standard fee schedule and will not accept new materials for which it cannot gain title or ownership.

The unit of fee assessment most commonly used is the cubic foot. However, a number of repositories use "a box", "a standard box", a specific number of artifacts, or "a drawer" as their unit of assessment. The respondents usually provided additional information about the size of the unit that they use. Most often, "a box" measures 12x15x10", although other "standard" box sizes mentioned are 21x16x3" and 15x1.5x9.5". The need to standardize the storage unit used to calculate fees in order to facilitate accurate comparisons of repository fees and services by potential clients has been voiced in recent years. Our data indicates that no significant change in the use of the cubic foot for the artifact storage unit has occurred over the last five years.

The fee structures implemented across the country vary considerably in terms of function or type of fee, unit of assessment (i.e., box or cubic foot), and fee amount. The primary types of fees charged are:

- one-time -- usually collected when the materials arrive at a repository and are most often considered to be "in perpetuity", although fixed increments of time, such as 10 years, may be set;
- processing -- charged when new collections must be cleaned, packaged, and/or cataloged according to the repository's collection management and acceptance policies;
- annual -- for yearly maintenance of the collection and usually assessed based on a given unit, such as a cubic foot (cf);
- and, combinations of the above.

Many repositories have both a one-time fee and a processing fee and several currently charge a one-time fee, but are considering an annual fee as well. The latter ensures that the client meets its agreed-upon responsibilities upon delivery of a collection and valuable repository resources are not used without compensation. One repository had a processing fee, plus an annual fee that could be prepaid for up to fifty years in order to "lock in" current rates, in 1997/98, but stopped charging fees in 2001 because of an administrative order. This repository is in the process of working with a federal agency to return its collections. In 1997/98, only a few repositories charged both a one-time and annual fee, probably because they tried to cover all their long-term costs in one fee. The 2002 data suggests that there is an increasing need by repositories to charge both a one-time fee (more or less an acceptance fee) and a minimal annual fee to cover yearly responsibilities, such as inspection, inventory, and conservation.

The fees vary from a high of \$1500/cf to a low of \$68/standard box, although one repository charges "\$30.55 per eight artifacts." Some repositories have a sliding scale such that the fee decreases as the number of units to be curated increase. Some have different fees depending upon who owns a collection (i.e., federal agency, state agency, or private landowner.) In 2002, we asked if federal agencies paid the same fee as other entities, such as cultural resource management firms, whether or not there was a curation agreement with a federal agency. We also asked if the contractors paid the fees for the federal agencies. We found that federal agencies usually pay the same fees (43 [62%]), although 10 (14%) repositories have reduced the fees or not charged fees to some agencies. In the majority of cases (30 [43%]), the contractors pay the fees for the federal agencies, in others, it was not known. Twelve (17%) responded that federal agencies either pay the fees themselves, pay for certain fees and/or projects, or help support an institution in some special way such as paying for an archeology exhibit and support for a graduate student.

Clearly, there is considerable variation in the fees charged across the country. <u>Map 1</u> shows the distribution of the highest fee charged by our respondents in each state in 1997/98 and reveals some regional patterns. The New England area and the northern states of the mid-west had the lowest recorded rates, while the western states tended to have the highest rates. Our analysis cannot fully explain this pattern, but it may have to do with the high proportion of public lands in the west, as well as large numbers of government-funded archeological projects that yield large collections. <u>Map 2</u> shows the distribution of the highest fee charged by our respondents in each state in 2002. Although over 30% of the respondents in the 1997/98 study increased their fees over the last five years and there are repositories charging fees in more states now, the relational distribution remains similar. Finally, <u>Map 3</u> shows the low-high range of fees charged by our respondents in each state with the background colors from Map 2.

Curatorial Fee Structures for Associated Records in 2002

The utility of a collection of archeological artifacts for research, interpretive or heritage purposes is greatly limited if its associated records do not accompany it. The latter should record the context from which the artifacts were removed, provide information about their attributes, and chronicle their history of care in the repository context. Records include field notes, maps, photos, catalogs, preliminary reports, laboratory notes, and electronic records in an electronic database or other format. Although archeological curators understand the importance of associated records, they may handle them quite differently than objects. It is important that such documentation is curated close to the associated objects for research purposes, although this does not always happen.

One of our study questions asked if fees for records differ from those charged for the artifact collections, and if this part of a collection is managed differently. While most of our study participants consider a collection incomplete without its associated documentation, a few respondents noted that they had not considered the associated documentation when they determined their fee structure. As with the artifact collections, the records are assessed in a variety of ways across the country. Different units of assessment are used, although the cubic foot and linear inch are the most common units. Some of the ways that fees for associated records are handled include:

- No fees are assessed for records, photos, maps, etc, or small project reports and catalogs in addition to those assessed for the collection of objects.
- Only the processing fee is charged for associated documents.
- The same fee structure charged for units of objects is applied to units of documentation.
- Records are charged differently than objects. Some examples are: \$15/linear inch with a \$20 minimum; \$20/linear inch long-term; \$120/linear foot (one-time); \$45/letter-size file with a \$10 minimum; \$50/5 linear inches: \$5/linear foot; \$483/drawer in a 5-drawer file cabinet; a range from \$135.7 per 1/8 drawer to \$1086 per full drawer.
- A documentation fee is based on the time (hourly rate) it takes staff to process the collection.
- Some records, such as oversized maps or photography, is assessed an additional fee above that of the other documentation.

The associated documentation question also produced thirteen variations of the response that associated documents are "included in the artifacts fee." This may be interpreted in several ways. One interpretation is that one fee covers both documents and artifacts per unit; another is that documents are charged a separate, but same fee as artifacts. A question then arises—if artifacts and records are accessioned together as a single unit, will there be one charge for the one unit (even though the records will be separated from the artifacts), or a charge for two separate units? Some of the responses that confused us were:

- "There is no separate fee for associated documents; it is included in the overall curation fee."
- "Associated documents are considered part of the artifact collection and included in that fee."
- "The charge for associated documents is included with the charge for materials at a certain price per cubic foot."
- "There is no separate fee for documents; the fee for artifacts is intended to cover the associated documents as well."

Since we cannot determine how to interpret some of the responses, the phrase "included in the artifacts fee" is used in <u>Figure 1</u> to denote the ambiguity. A dollar amount is provided in parentheses to show the amount per unit that we think is charged by the repository.

The data from our 2002 study suggests an interesting trend. In 1997/98, a sizable number of repositories either charged nothing for the documents or a smaller fee than for the artifacts. By 2002, many more repositories now charge the same fee as for the artifacts. Based on some remarks we received, this may be because repository staff now understand the significant effort and resources required to provide long-term care of the associated records. Others noted an increase in the number of documents-only collections since there is policy and practice in place mandating that artifacts that are not to be collected during Phase I projects and only a collection of records that should be created.

Curation Fee History

When curation fees were first instituted around the country is also of interest. The earliest reported fee structure in the survey was set sometime in the "late 1970s," over thirty years ago. This makes sense given the timing of the <u>Archeological and Historic Preservation Act of 1960</u> and the <u>National Historic Preservation Act of 1966</u>. Both laws mandated preservation of and compliance on archeological sites on federal lands, as well as the appropriate care of the resulting collections. One repository began assessing fees as recently as 2002; another in 2001and two in 2000. The breakdown by decade is:

- 1970s: Nine institutions (8% of all) (13% w/fees)
- 1980s: Twenty-eight institutions (25% of all) (41% w/fees)
- 1990s: Twenty-seven institutions (24% of all) (39% w/fees)
- 2000-2002: Four institutions (4% of all) (6% w/fees)
- Four respondents, although not presently charging fees began assessing in the 1980s.

Purposes of Curation Fees and the Criteria Used to Assess Them

One of the questions asked in the informal survey focused on the intended purpose(s) of the curation fees once collected. While many institutions cited more than one purpose or use, the primary ones can be distilled into the following:

- To cover the personnel costs to process collections upon deposit at the repository.
- To cover the cost of appropriate curatorial materials, such as shelving, boxes, and packing materials.
- To cover the pro-rated percentage of repository overhead.
- To meet the standards of storage, including environmental controls, and collections care as required by the federal regulations, 36 CFR Part 79, and by professional museum standards.
- To optimize accessibility to the collections and associated documentation for researchers.

The intended purposes to which collected fees are put differ from the criteria used to develop a fee structure, although they can overlap significantly. The actual costs of curation are covered only if the original fee assessment was adequately determined. In 1997/98, some repositories principally derived their fee structure by comparing those charged by nearby repositories. Such intent seems, in part, to have been competitive. Unfortunately, absent a discussion of criteria, institutions may not have considered enough data to realistically assess their curation costs.

Our findings in both 1997/98 and 2002 reveal that institutions vary considerably in the methods and level of detail they used to assess fees, although the criteria cited often overlap in scope and function. These criteria are listed here in order of frequency.

- To ensure compliance with the conditions set forth in a curation agreement.
- To meet the fees charged by other, similar institutions in the region based on a survey performed by a staff member. In two cases in 1997/98, institutions chose the low-end of the fees collected at nearby institutions reasoning that they seemed adequate and fair.
- To meet actual costs associated with processing incoming collections, ensuring their "shelf-ready" status, and long-term care. This includes: overhead costs (i.e., rent, electricity, climate-controlled physical plant set-up and maintenance); valuation of the space occupied by the collections versus the costs of improving existing facilities and new construction; supplies; salaries of professional staff, students (often at minimum wage), or supplemental staff; computer hardware and software; for collections documentation; and, storage furniture.
- To allow for inflation over the duration of a long-term contract.
- To properly accommodate a collection based on the research interests of the staff, the availability of funding, and the size and quality of the collection and its associated documentation.
- To enable the waiving of fees for collections derived from grant-funded research, or for special collections that have significance to the mission of the institution.
- To accommodate the type of fieldwork performed and the number of person-days in the field that yielded the collection.
- To reasonably support a curation program, yet not allow the fee to be a deciding factor that causes an agency or organization to send their collections elsewhere.
- To meet requirements of an institution's accounting department.
- To meet curation costs based on a minimum dollar amount per unit of assessment rather than the value of the collection.
- To meet curation costs from the anticipated return of an endowment account into which the assessed fees are put for a particular collection.

General Trends Based on the Two Data Sets

Given the results collected to date, we noted some trends, including:

- The variation in curation fees continues to be unpredictable across the United States. However, more repositories in the west charge fees at higher rates. Key to understanding the 1997/98 and 2002 data is recognition that there are many difference between states, as well as between the archeological and museum communities in each state who are responsible for long-term collection management and care. State legislatures have passed various laws, regulations, tax rates, and annual budgets that affect field
- collection, repository management, staffing, the ability of some repositories to charge fees, etc. States and regions also differ significantly in the cost of land, real estate, and utilities, which affect the costs of curation and the assessment of curation fees.
- More realistic criteria are being used to determine fees.
- There does not seem to be any nationwide attempt to standardize the storage unit (e.g., cubic foot, linear inch) upon which all repository fee structures are based.
- There has been a slight increase in the use of annual and term fees to cover continuing real costs.
- In 1997/98, several repositories had embarked on the use of interest-bearing trust accounts for fee income. In 2002, we did not find a significant increase in this practice.
- There is some evidence that fee structures are being changed to offer potential clients with options, such as a sizeable one-time fee or a smaller, one-time fees and an annual fee.

- Some repositories want to begin to accept federal- or state-owned collections under a fee structure, but have no space to start, cannot due to the need for state legislation, or cannot because of restrictions by university administration.
- Several repositories are returning existing collections because they have little space left, the collection owner has not agreed to pay a fee for long-term care, or under orders by the administration.
- Complaints are still being voiced that federal agencies are not acknowledging ownership of collections and their responsibility to pay for curation.

Based on both the fee data and the general trends noted, there is a need for nationwide guidelines to standardize fee structures by storage unit and services provided in order to facilitate comparability between repositories. This could be done nationally by the Department of Interior or by professional societies, such as the American Association of Museums or the Society for American Archaeology. Better guidance is needed for archeologists and project managers on preparing curation agreements with a repository and how to budget for curation. This could be provided at either the federal level or by professional societies, such as the Society for American Archaeology or the Society for Historic Archaeology. Finally, federal leadership needs to be informed on the continuing curation crisis and make recommendations on funding and organizational leadership.

Conclusions

This report provides some results of our two phases of inquiry on the range and variation of fees applied to the curation of archeological collections across the United States. A more extensive discussion and presentation of the information received from 112 respondents will be prepared in the near future.

Given the lack of adequate funding, professional staff, and space to curate archeological collections over the long term, one can only conclude that both the repository and the agency/organization who owns a collection benefits when a sufficient fee is charged for these services. Federal agencies, however, must provide leadership in acknowledging ownership of collections recovered from public lands and their responsibility to provide adequate funds for curation. The curation crisis still remains a challenge, which must not go unmet.

If you would like to provide comments on this report or contribute new data, please contact Terry Childs.

References

Childs, S. Terry

- 1996 Collections and Curation Into the 21st Century. *Common Ground* 1(2).
- Childs, S. Terry and Eileen Corcoran
- 2000 *Managing Archeological Collections: Technical Assistance*. Washington, DC: Archeology and Ethnography Program, National Park Service.

Ford, Richard I.

- 1977 *Systematic Research Collections in Anthropology: An Irreplaceable National Resource*. Peabody Museum, Harvard University for the Council for Museum Anthropology, Cambridge, MA.
- Lindsay, Alexander J., Jr., Glenna Williams-Dean, and Jonathan Haas
- 1979 *The Curation and Management of Archaeological Collections: A Pilot Study*. National Technical Information Service, Publication PB-296, Springfield, VA.
- 1980 *The Curation and Management of Archaeological Collections: A Pilot Study.* Cultural Resource Management Series. U.S. Department of the Interior, Heritage Conservation and Recreation Service, Washington, D.C.

Marquardt, William H., editor

1977 Regional Centers in Archaeology: Prospects and Problems. Missouri Archaeological Society, Columbia, MO.

Marquardt, William H., Anta Montet-White, and Sandra C. Scholtz

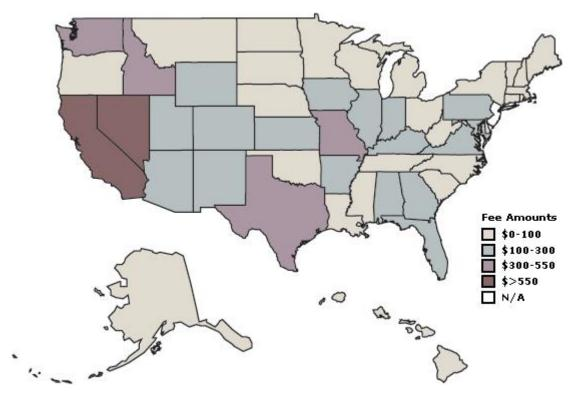
1982 Resolving the Crisis in Archaeological Collections Curation. *American Antiquity* 47(2):409-418.

McManamon, Francis P.

1996 The Long View. *Common Ground* 1(2):3.

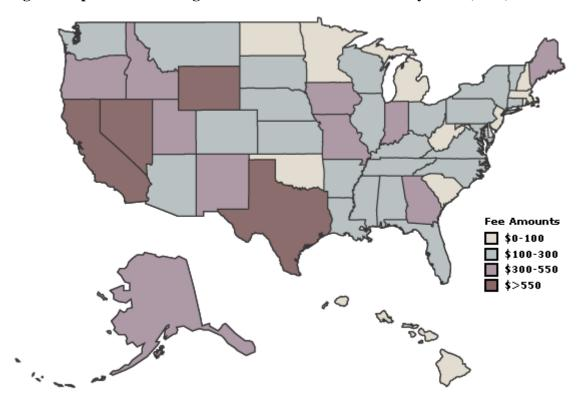
Sullivan, Lynne P. and S. Terry Childs

2003 *Curating Archeological Collections: From the Field to the Repository.* Walnut Creek, CA.: AltaMira Press.

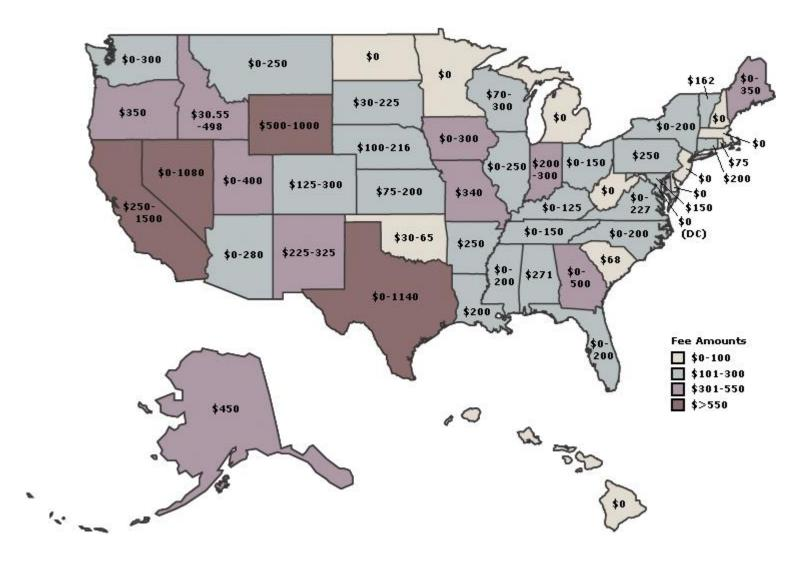


Map 1. Highest Reported Archeological Collections Curation Fees by State (1997/98)

Map 2. Highest Reported Archeological Collections Curation Fees by State (2002)



Map 3. Range of Reported Archeological Collections Curation Fees (2002)



Credits

The authors of this report are S. Terry Childs an archeologist with the Archeology and Ethnography Program, National Park Service, and Karolyn Kinsey, an archeologist and contractor, also with the Archeology and Ethnography Program, NPS.

This report may be cited as:

Childs, S. Terry and Karolyn Kinsey

2003 Costs of Curating Archeological Collections: A Study of Repository Fees in 2002 *and 1997/98.* <www.cr.nps.gov/aad/tools/feesstud.htm> Washington, DC: Archeology and Ethnography Program, National Park Service.

Acknowledgements

Robert Sonderman, Kent Bush, David Lacy, and Ronald C. Wilson provided important advice on the curation fee questionnaire and/or names of potential institutions to contact. Ronald C. Wilson and Veletta Canouts provided valuable comments on an early draft of this report in 1997.

This site was produced and is maintained in cooperation with the National Conference of State Historic Preservation Officers (NCSHPO).

Listed alphabetically below are the names of the institutions that responded to our questionnaire in each state, although not all were used in the final compilation of data. Each repository and institution listed below provided useful information and deserves our great thanks.

Alabama

Center for Archaeological Research, University of South Alabama, Mobile University of Alabama Office of Archaeological Research, Moundville

Alaska

Kodiak Historical Society, Kodiak Sheldon Museum, Haines University of Alaska, Anchorage University of Alaska Museum, Fairbanks

Arizona

Arizona State Museum, University of Arizona, Tucson Arizona State University, Tempe Desert Archeology, Inc., Tucson Heard Museum, Phoenix Mesa Southwest Museum, Mesa Museum of Northern Arizona, Flagstaff

Arkansas

Arkansas Archeological Survey, Fayetteville University of Arkansas Museum, Fayetteville

California

Adan E. Treganza Anthropology Museum, San Francisco State University, San Francisco California State University, Bakersfield California State University Archaeology Laboratory, Chico Clarke Memorial Museum, Eureka Fowler Museum of Cultural History, University of California, Los Angeles Natural History Museum of Los Angeles County, Los Angeles Phoebe A. Hearst Museum of Anthropology, Berkeley San Diego Archaeological Center, Escondido San Diego State University, San Diego Sonoma State University Archaeological Collections Facility, Rohnert Park University of California Archaeological Research Unit, Riverside

Colorado

Anasazi Heritage Center, Dolores Crow Canyon Archaeological Center, Cortez Denver Museum of Natural History, Denver Museum of Western Colorado, Grand Junction University of Colorado Museum, Boulder Western State College, Gunnison

Connecticut

Connecticut State Museum of Natural History, University of Connecticut, Storrs Peabody Museum of Natural History, Yale University, New Haven

Delaware

Delaware Department of Natural Resources Curation Center, Delaware City Delaware State Museum, Dover

District of Columbia

George Washington University Archaeology Laboratory Potomac River Archeology Survey, American University

Florida

Florida Division of Historical Resources, Bureau of Archaeological Research, Tallahassee Florida Museum of Natural History, University of Florida, Gainesville Florida State Park Service, Crystal River State Archaeological Site, Crystal River

Georgia

Antonio J. Waring, Jr. Archaeological Laboratory, West Georgia University, Carrollton Columbus Museum, Columbus Georgia Museum of Natural History Archaeology Laboratory, University of Georgia, Athens

Hawaii

Bishop Museum, The State Museum of Natural and Cultural History, Honolulu

Idaho

Idaho Museum of Natural History, Idaho State University, Pocatello Idaho State Historical Society, Boise University of Idaho Laboratory of Anthropology, Moscow

Illinois

Field Museum, Chicago Illinois State Museum, Springfield Northern Illinois University Anthropology Museum, DeKalb

Indiana

Glenn A. Black Laboratory of Archaeology, Indiana University, Bloomington Indiana University-Purdue University Archaeological Survey, Fort Wayne William Hammond Mathers Museum, Indiana University, Bloomington

Iowa

Office of the State Archaeologist, University of Iowa, Iowa City Sanford Museum and Planetarium, Cherokee State Historical Society of Iowa, Des Moines

Kansas

Kansas State Historical Society, Topeka Lowell D. Holmes Museum of Anthropology, Wichita State University, Wichita Sternberg Museum of Natural History, Fort Hays State University, Hays University of Kansas Museum of Anthropology, Lawrence

Kentucky

Northern Kentucky University Museum of Anthropology, Highland Heights University of Louisville Program of Archaeology, Louisville William S. Webb Museum of Anthropology, University of Kentucky, Lexington

Louisiana

Louisiana Division of Archaeology, Baton Rouge Northeast Louisiana University, Monroe R. Christopher Goodwin & Associates Inc., New Orleans

Maine

Hudson Museum, University of Maine, Orono Maine State Museum, Augusta University of Maine, Farmington Archaeology Research Center, Farmington

Maryland

Jefferson Patterson Park and Museum, St. Leonard

Massachusetts

Massachusetts Commonwealth Museum, Boston Peabody Museum of Archaeology and Ethnography, Harvard University, Cambridge Robert S. Peabody Museum of Archaeology, Phillips Academy, Andover University of Massachusetts Museum of Natural History, Amherst

Michigan

Kelsey Museum of Archaeology, University of Michigan, Ann Arbor Michigan Historical Center, Lansing University of Michigan Museum of Anthropology, Ann Arbor Minnesota Minnesota Historical Society, Saint Paul

Mississippi

Cobb Institute of Archaeology, Starkville Mississippi Department of Archives and History, Jackson University of Mississippi Center for Archaeological Research, University University of Southern Mississippi Anthropology Laboratory, Hattiesburg

Missouri

Missouri Historical Society, Saint Louis Southwest Missouri State University, Springfield University of Missouri Museum of Anthropology and Support Center, Columbia

Montana

Billings Curation Center, Billings Montana Historical Society, Helena Museum of the Rockies, Montana State University, Bozeman

Nebraska

Nebraska State Historical Society, Lincoln University of Nebraska State Museum, Lincoln

Nevada

Nevada State Museum, Carson City University of Nevada, Las Vegas Harry Reid Center, Las Vegas

New Hampshire

Franklin Pierce College, Rindge New Hampshire Division of Historical Resources, Concord New Hampshire Historical Society, Concord Sargent Museum, Concord

New Jersey

Louis Berger International, Inc., East Orange New Jersey State Museum, Trenton

New Mexico

Museum of New Mexico, Laboratory of Anthropology, Santa Fe New Mexico State University Museum of Anthropology, Las Cruces

New York

American Museum of Natural History, Columbia University (**??), New York City Iroquois Indian Museum, Howes Cave New York State Museum, Albany Public Archaeology Facility Binghamton University (SUNY), Binghamton Rochester Museum & Science Center, Rochester

North Carolina

North Carolina Office of State Archaeology, Raleigh Research Laboratories of Anthropology, University of North Carolina, Chapel Hill Wake Forest University Museum of Anthropology, Winston-Salem

North Dakota

North Dakota State University, Fargo State Historical Society of North Dakota, Bismarck University of North Dakota, Grand Forks

Ohio

Cincinnati Museum Center, Cincinnati Cleveland Museum of Natural History, Cleveland Dayton Society of Natural History, Dayton

Oklahoma

Oklahoma Archeological Survey, Norman Sam Noble Oklahoma Museum of Natural History, The University of Oklahoma, Norman

Oregon

University of Oregon Museum of Natural History/State Museum of Anthropology, Eugene Yamhill Valley Museum of Anthropology, Grand Ronde

Pennsylvania

Carnegie Museum of Natural History, Pittsburgh State Museum of Pennsylvania, Harrisburg

Rhode Island

Haffenreffer Museum of Anthropology, Brown University, Providence Public Archaeology Laboratory, Inc., Pawtucket

South Carolina

South Carolina Institute of Archaeology and Anthropology, University of South Carolina, Columbia

South Dakota

South Dakota State Historical Society Archaeological Research Center, Rapid City W. H. Over Museum, University of South Dakota, Vermillion

Tennessee

C.H. Nash Museum, University of Memphis, Chucalissa Frank H. McClung Museum, University of Tennessee, Knoxville University of Tennessee Anthropological Collections Facility, Knoxville

Texas

Southern Methodist University, Dallas Texas A&M University Center for Ecological Archaeology, College Station Texas Archeological Research Laboratory, The University of Texas, Austin

Utah

College of Eastern Utah Prehistoric Museum, Price Edge of the Cedars Museum, Blanding Museum of Peoples and Cultures, Brigham Young University, Provo Utah Field House of Natural History & State Park, Vernal Utah Museum of Natural History, The University of Utah, Salt Lake City

Vermont

Fleming Museum, University of Vermont, Burlington University of Vermont Consulting Archaeology Program, Burlington

Virginia

Alexandria Archaeology Museum-Collections Storage Facility, Alexandria Colonial Williamsburg Foundation, Williamsburg Virginia Department of Historic Resources, Richmond Washington and Lee University Archaeology Program, Lexington William and Mary Center for Archaeological Research, Williamsburg

Washington

Burke Museum of Natural History & Culture, University of Washington, Seattle Eastern Washington University Archaeological and Historical Services, Cheney Washington State University Museum of Anthropology, Pullman

West Virginia

Moundsville Archaeological Collections Facility, Moundsville West Virginia Division of Culture and History, Charleston

Wisconsin

Milwaukee Public Museum, Milwaukee University of Wisconsin-Milwaukee Archaeological Laboratory, Milwaukee Wisconsin State Historical Society, Madison

Wyoming

Wyoming State Museum, Cheyenne University of Wyoming Archaeological Repository and Curation Facility, Laramie

2007/8 Artifact Fee / Structure	2002 Artifact Fee / Structure	1997/98 Artifact Fee / Structure	Year Fees Instituted	
Alabama	-\$330 / cf / 1-time / In-perpetuity	-\$175 / cf / Maintenance / 1- time -\$90 / cf / Processing / 1-time -\$6.21 / cf / Annual / Increase 5% yearly	-\$150 / cf / 1-time -\$5.36 / cf / annual -\$400 / cf / rehab	1993
	-Case-by-case	-Not contacted.	-Not contacted.	1990s
	-\$500 / cf / 1-time / In-perpetuity	-Not contacted.	-Not contacted.	1998
Alaska	-\$500 / cf / 1-time / In-perpetuity	-\$450 / cf / Curation / 1-time -\$10 / cf / Temporary / monthly -\$20 / hr / Processing if not shelf-ready / 1-time	-\$45 / box / 1-time -\$20 / box / processing -\$145 / box / annual	2002
	-\$200-500 / cf / 1- time / In-perpetuity / Negotiable	-Not contacted.	-Not contacted.	Late 1990s
	-\$593 / box / 1-time / In-perpetuity -\$225 / box / registration fee -\$30 / gb	-\$27 / fpd plus \$280 -\$200 / cf -\$10 / individual artifact	-\$8.50 / fpd plus \$140 -\$33.75 / fpd plus \$260 / 1-time -8% increase assessed every year after 2 years.	1970s
Arizona	-\$350 / box / 1-time / In-perpetuity -\$35 / Individual cataloged artifact	-\$250 / lot / bag / Bulk cataloged / 1-time -\$25 / Individual cataloged artifact	-\$200 / cf / 1-time -\$15 / individual artifacts	1990-91
	-Not at the moment, re-examining possibility.	-\$155 / cf / 1-time	-Not contacted.	1980s
	-\$20 / fpd -\$100 / Minimum / 1- time	-Not contacted. However, was \$15 / fpd.	-Not contacted.	1993
Arkansas	-Combined with another repository.	-Combined with another repository.	-\$98 / (26x16x3) box / 1-time	1986
Arkansas	-\$250 / cf / 1-time / In-perpetuity	-\$250 / cf / 1-time -\$125 / Minimum / 1-time	-\$185 / cf / 1-time	1980
California	-\$1000 / cf / 1-time / In-perpetuity / 1st 5 boxes -\$850 / box / next 5 boxes -\$700 / box / next 10 boxes -\$600 / box / 21-40 boxes	-\$1000 / box - \$500 / box / 1- time for 1st 5 boxes w/ descending rate	-\$1000 / box - \$500 / box / 1-time for 1st 5 boxes w/ descending rate	1995

	-\$500 (min) / box / 41+ boxes			
	-\$800 / box / 1-time / In-perpetuity	-\$1500 / cf / 1-time -\$1000 / cf / oversized / 1-time	-\$750 / box / 1- time	1988
	-\$250 / box / Processing new collections / 1-time -\$10 / hr / Processing over 20 hrs -\$750 / box / Curation of new & currently accessioned collections / 1-time -\$50 / hr / Staff member	-\$250 / box / Processing new collections / 1-time -\$750 / box / Curation of new & currently accessioned collections / 1-time -\$200 / box / Revitalization / 1- time -\$1000 / cf / Processing and curation of oversized materials / 1-time	-\$1000 / cf / 1-time -In the middle of revising fee structure.	1994
	-\$400 / box / Processing & curation / 1-time	-\$400 / cf / Processing & curation / 1-time	-Not contacted.	1990s
	-\$700 / box / 1-time / In-perpetuity	-\$600 / box / 1-time -\$150 / box & \$50 / box / 5-year renewable contract/annual -\$250 / box / Revitalization -\$150 / box / NAGPRA	-\$600 / box / 1- time -\$150 / box / 1st year of 5 year contract & \$50 / annual thereafter -\$250 / box / revitalization -\$150 / box / NAGPRA	1998
	-\$750 / box / 1-time / In-perpetuity	-\$750 / box / 1-time	-\$500 / box / 1- time	1983
	-\$1000 / box / 1-time / In-perpetuity	-\$500 / box / 1-time	-\$500 / box / 1- time	1982
	-Case-by-case	-Not contacted.	-Not contacted.	Long time (Unknown)
	-\$72.50 / box or tray / 1-time / In- perpetuity -\$7.25 / box (Storage container) -\$21.75 / tray (Storage container)	-Not contacted.	-Not contacted.	1980s
	-\$600 / cf / 1-time / In-perpetuity	-Not contacted.	-Not contacted.	1980s
	-\$150 / cf / 1-time / In-perpetuity	-Not contacted.	-Not contacted.	2000
	-\$1200 / cf / 1-time / In-perpetuity -\$70 / cf / Annual maintenance	-Not contacted.	-Not contacted.	2008

Colorado	-\$500 / cf / 1-time / In-perpetuity	-\$125 / box / 1-time -\$10 / isolated find -\$20 / hr / Bring up to standards -\$10 / cf / Temporary curation	-\$125 / box / 1- time -\$10 / isolated find -\$20 / hr to bring up to standards -\$10 / cf temporary curation	1996
	-\$275 / box / 1-time / In-perpetuity -\$175 / half-box / 1- time / In-perpetuity -\$100 / qtr-box / 1- time / In-perpetuity -\$50 / less than qtr- box / 1-time / In- perpetuity -Oversized items are billed based on actual space taken	-\$275 / box / 1-time -\$175 / half-box / 1-time -\$100 / qtr-box / 1-time -\$50 / less than qtr-box / 1-time -Oversized items are billed based on actual space taken	-\$275 / box / 1- time -\$175 / half-box / 1-time -\$100 / quarter-box / 1-time -\$50 / less than quarter-box / 1- time	1997
	-\$300 / cf / 1-time / In-perpetuity	-\$300 / cf / 1-time	-\$230 / cf - \$60 / quarter-box / 1- time	1970s
	-\$314 / Accessioning fee / 1-time / In- perpetuity -\$445 / Hollinger box / 1-time / In- perpetuity	-Not contacted.	-Not contacted.	2002-3
Connecticut	-\$300 / (12x12x15 in.) box / 1-time / In- perpetuity	-\$200 / cf / 1-time	-\$200 / cf / 1-time	1989
Delaware	-No fees, but soon.	-No fees.	-No fees.	N/A
District of Columbia	-No fees, but soon.	-No fees.	-No fees.	N/A
Florida	-\$1500 / collection / Museum approximates how much cf the collection will need	-\$200 / cf / 1-time -Increased 5% annually -Museum approximates how much cf the collection will need and charges by cf	-\$150 / cf / 1-time -Increased 10% annually	1980s
Georgia	-\$250 / box / 1-time / In-perpetuity -\$20 / cf / Annual	-\$250 / box w/ 2 box minimum / 1-time -\$20 / cf per year w/ 2-box minimum / Negotiated for a period up to 10 years total of \$200 / cf -The term contract is renewable.	-\$200 / box / 10- year contract, 2- box minimum	1989
	-\$175 / Bankers box / 1-time / In-perpetuity, soon to be \$200	-\$175 / cf / 1-time -\$25 / cf / Processing	-\$200 / cf / 1-time	1988

Hawaii	-No fees, but soon.	-No established fee.	-\$65 / box, but never imposed.	N/A
	-\$31.48 / hr / 8 objects / Processing / 1-time -1-time fee in- perpetuity / annual fee in discussion	-\$30.55 / hr / 8 objects / Processing / 1-time -1-time fee in-perpetuity / annual fee in discussion	-\$30.85 / 12 artifacts / 1-time	1980s
Idaho	-\$498 / cf / 1-time / In-perpetuity -\$2.32 / object / In-perpetuity	-\$498 / cf / 1-time -\$2.32 / object -Will negotiate if guidelines met & Access catalog disk submitted.	-\$367 / cf / 1-time processing	1987
	-\$5 / cf / Annual	-\$96 / 100 bags / 1-time processing and/or entry, plus maintenance.	-Not contacted.	2000
Illinois	-\$250 / cf / 1-time / In-perpetuity	-\$250 / cf / 1-time	-\$250 / cf / 1-time	1980s
Indiana	-Contacted, couldn't answer questions.	-\$300 / box w/ 1 exception / 1- time -Fees increase \$25 / year except for one 10-year contract remaining at \$125 / box.	-\$175 / cf / 10-year periods	1979
	-\$200 / cf / 1-time / In-perpetuity	-\$200 / cf / 1-time -Processing negotiable	-Not contacted.	1991
Iowa	-\$350 / cf / 1-time/ In-perpetuity / Minimum of .01 cf -\$30 / Per Accession / Site -\$35 / hr / Preparation fee if not curation ready.	-\$300 / cf -\$20 / Per Accession / Site -\$25 / hr / Preparation fee if not curation ready.	-\$250 / cf / 1-time processing	1986
	-\$350 / cf / 1-time / In-perpetuity	-\$75 / box / 1-time	-\$75 / box up to 3 boxes -\$20 / box for 4 or more.	1982
Kansas	-\$300 / cf / 1-time / In-perpetuity	-\$200 / cf / 1-time -\$30 / hr / Processing (if materials not shelf-ready. Charge includes staff time and archival supplies.) -\$7.30 / cf / Annual maintenance	-\$200 / cf / 1-time	-1991-2
	-No longer collecting.	-Contacted, no response.	-Case-by-case	Unknown
	-\$12 / cf / Annual / 5- year contract	-Contacted, no response.	-No fees, considering.	2005
Kentucky	-\$125 / cf / 1-time / In-perpetuity	-\$125 / cf / 1-time	-\$125 / cf / 1-time -Processing fee is	1980s

			not a set flat fee, based on students time & materials expense.	
	-\$125 / cf / 1-time / In-perpetuity	-\$125 / cf / 1-time -\$25 / < 1cf / 1-time	-\$125 / cf / 1-time -Plan to switch to a multi-year fee schedule	1989
Louisiana	-\$200 / cf / 1-time (Initial processing fee of \$65 plus long-term storage of \$135) -\$40 / cf / Annual fee (Federal)	-\$200 / cf / 1-time (Initial processing fee of \$65 plus long- term storage of \$135) -\$200 / Oversized objects fee for every 30 lbs -\$40 / cf / Annual fee (COE [long-term fee waived])	-\$200 / cf long- term (\$65 / cf processing & \$135 / cf long-term)	1994
	-\$350 / Hollinger box / 1-time / In- perpetuity -\$75 / < box / Minimum -\$25 / hr / Preparation	-\$350 / 1.16 cf / 1-time -\$75 / < 1.16cf / Minimum -\$25 / hr / Preparation -Varies / Conservation (fee is negotiated prior to acceptance)	-\$100 / box processing -\$10 / annual (can negotiate lump sum)	1998
Maine	-\$300-360 / box / 1- time / In-perpetuity -Negotiated based on project.	-No fees.	-Not contacted.	2004
	-\$400 / box / 1-time / In-perpetuity	-Not contacted.	-Not contacted.	2004
Maryland	-\$350 / 1.3 cf box / 1- time / In-perpetuity -Different fee structure for federal agencies	-\$150 / box / 1-time (12 year loan after which time the state assumes cost) -Unknown fee for federal agencies / Annual fee based on processing up to standards, full physical inventories, database entry, write reports, conservation upon request.	-\$150 / box / 1- time (12 years term) Undetermined fee for short-term loans (less than 10 years).	1996
Massachusetts	-No fees.	-No fees.	-No fees.	N/A
Michigan	-Case-by-case	-No fees.	-No fees. A state agency which needs state legislation to charge fees.	2007
Minnesota	-\$285 / box / 1-time / In-perpetuity -\$75 / Processing -\$115 / Indirect costs / deposit	-No fees. Will review possibility.	-No fees. Thinking about it.	2005
Mississippi	-\$250 / cf (and fraction thereof) / 1- time / In-perpetuity -	-No fees for 106 collections. -Unknown what was charged, if	-No fees.	2008

	\$50 / Processing -All contracts renegotiated after 5 years.	anything, for non-106 collections.		
	-\$200 / cf / 1-time / In-perpetuity	-\$200 / box (~1.1cf), plus / 1- time for small collections for private contractors. -\$22 / box / 1-time fee to put all materials received into Cobb's boxes (30-year COE contract, 10-year term limits for other agencies).	-Contacted, no response.	1984-5
	-\$160 / (21x21x3 in.) box / 1-time / In- perpetuity	-\$160 / 3/4 cf / 1-time fee if shelf-ready (CRM) -\$20 / hr / Hourly fee if not shelf-ready -\$100 / box / Annual fee for federal agencies	-Not contacted.	1994
Missouri	No dollar amount, 1- time curation fees are based on the Center's project cost for a project: -Phase I – 3% of project cost -Phase II- 4% of project cost -Phase III- 5% of project cost	No dollar amount, 1-time curation fees are based on the Center's project cost for a project: -Phase I – 3% of project cost -Phase II- 4% of project cost -Phase III- 5% of project cost	No dollar amount, 1-time curation fees are based on the Center's project cost for a project: -Phase I – 3% of project cost -Phase II- 4% of project cost -Phase III- 5% of project cost	1982
	-\$340 / shelf-ready box / 1-time / In- perpetuity -\$20 / site	-\$340 / box / 1-time (shelf- ready) -\$85 / qtr box / Minimum -\$20 / site / To compensate for small collections	-\$360 / box shelf- ready -\$400 / box not shelf-ready -\$35 / small box shelf-ready -\$50 / small box not shelf-ready	1978
Montana	-\$250 / cf / 1-time / In-perpetuity -\$10-25 / Isolated find	-\$250 / cf / 1-time -\$20 / hr / Processing -\$10 / cf / Temporary	-\$150 / cf / 1-time	1992
Nebraska	-No longer collecting from outside.	-\$216 / box / 1-time / In- perpetuity -\$6.75 / box / Annual -\$30 / Minimum -Rehabilitation / 1-time fee of \$216 / box & annual \$6.75 / box	-Not contacted.	2000
	-\$200 / (25x19x5 in.) box / 1-time / In- perpetuity	-\$100 / box / 1-time / In- perpetuity	-\$100 / box / 1- time / In-perpetuity	Unknown
Nevada	-\$540 / cf / 1-time / In-perpetuity	-\$1080 / cf / 1-time / In- perpetuity -\$540 / cf / Collection donated or >60/cf -\$50 / cf Human remains (temporary curation)	-\$1080 / cf / 1-time -\$540 / cf normal rate for CRM firms. Reduced rates for bulk samples/large ground stone.	1979

	-\$600 / cf / 1-time / In-perpetuity -No fees. Considering	-No reduced rates for bulk samples / large ground stone. Revising fee structure. -No fees.	-\$50 / human remains (temporary curation) -\$11 / hr processing if needed. -Not contacted.	2006 N/A
New Hampshire	possibility of a 1-time processing fee and an annual fee. -Closed.	-Considering possibility of a 1- time processing fee and an	-Not contacted.	, N/A
		annual fee.		
New Jersey	-\$350 / cf / 1-time / In-perpetuity	-No fees.	-No fees.	2008
	-\$440 / cf / 1-time / In-perpetuity -2009 increase to \$485 / cf	-\$400 / cf / 1-time entry fee (Increase 10% biannually) -\$44 / cf / Processing fee (case by case basis) -\$25 / cf / Annual fee (not charged until collection has been housed a full calendar year.) -\$225 / cf / Fees for 2 federal agencies until 2004	-\$225 / cf / 1-time entry -\$21 / cf / annual maintenance (increased to \$25 / cf / annual in 1999) -\$12.80 / hr processing fee	1984
New Mexico	-\$234 / cf / 1-time / In-perpetuity -\$66 / cf / Processing -\$39 / Annual -\$17 / Deaccessioning -\$2000/ Non-botanical	-\$325 / cf / Unprocessed entry fee -\$100 / cf / Processed entry fee -\$50 / Annual -\$30/ cf (Increased 700% since 1970s) / Exit fee for deaccessioned collections.	-Contacted, no response.	1970s
	-\$400 / cf / 1-time / In-perpetuity -\$400 / cf / Oversized object -\$100 / Unfoldable big piece of paper	-\$250 / 0.6 cf or 1 oversize object / 1-time -No dollar amount provided / Annual from COE	-Not contacted.	1980s
	-Case-by-case -1 Federal agency paying annual / No dollar amount given -Examining 1-time fee in-perpetuity	-Not contacted.	-Contacted, no response.	2000
	-Case-by-case	-Not contacted.	-Not contacted.	2006
New York	-\$100-200 / (6x12x18 in.) box / 1-time / In- perpetuity	-No fees. In-house collections only.	-Not contacted.	After 1988

	-\$200-500 / cf / 1- time / In-perpetuity / Depending on processing	-\$200 / cf / 1-time	-Not contacted.	1990
	-Case-by-case	-Not contacted.	-Not contacted.	2002
North Carolina	-\$220 / Hollinger box / 1-time / In- perpetuity -\$35 / hr / Technical service fee	-\$200 / cf / 1-time -No dollar amount provided. Processing fees optional at request of submitting agency, keyed to labor & direct costs to rehab collections / recordsNo dollar amount provided. Annual fee possible for certain state or federal agencies.	-Not contacted.	1995
North Dakota	-No fees, but examining possibility.	-No fees, considering possibility.	-No fees. Plan to in the future.	N/A
Ohio	-\$150-175 / cf and data entry / 1-time / In-perpetuity	-\$130 / cf / 1-time -Additional fees for data entry, so average cost is \$150 / cf / data entry fee.	-Not contacted.	1991
Oklahoma	Government Agencies: -\$242.77 / month / Staff Support Personnel -\$1.33 / sq.ft. / month / Operations fee -\$0.04 / cf / month / Space usage fee Non-Government Agencies: -\$85.72 / 20 boxes / Processing -\$242.70 / cf / 1-time / In-perpetuity	-\$60 / cf / 1-time -\$35 / minimum / Currently working on revising (increasing) fees. Fee structure will likely be changed from one-time to an annual fee & may differ between agencies. Federal agencies with housed collections have not been charged any fees to date.	-\$60 / cf / 1-time -Processing \$35 / minimum	1981
	-\$350 / cf / 1-time / In-perpetuity -\$100 / Processing -Larger collections are negotiable.	-Not contacted.	-Contacted, no response.	1995
	-\$350 / cf / 1-time / In-perpetuity	-\$350 / cf / 1-time	-\$250 / cf / 1-time -Additional hourly fee to bring collection up to standards.	1980
Oregon	-\$350 / cf / 1-time / In-perpetuity	-Contacted, no response.	-Not contacted.	1998-9
	-\$300 / cf / 1-time / In-perpetuity	-Not contacted.	-Not contacted.	1995

Pennsylvania	-\$350 / cf / 1-time / In-perpetuity	-\$250 / cf / 1-time / Minimum -Discussing raising fees.	-\$250 / cf / 1-time	1991
Rhode Island	-\$85 / box / 1-time / In-perpetuity (If generated by own firm) -\$350 / box / 1-time / In-perpetuity (Outside firm)	-\$75 / box / 1-time	-\$50 / box / 1-time	1982
South Carolina	-\$200 / cf / 1-time / In-perpetuity	-\$68 / cf / 1-time	-\$68 / cf / 1-time	1980s
South Dakota	-\$225 / cf / 1-time / In-perpetuity	-\$30 - \$225 / box (depends on box size) / 1-time -\$30 / minimum / Processing fee w/ \$25 for each hour after first hour.	-\$24 - \$180 / box / 1-time	1980
	-\$250 / cf / 1-time / In-perpetuity	-\$150 / cf / 1-time	-Case-by case	1996
Tennessee	-\$200 / box / 1-time / In-perpetuity -Only estimate by 1/2 box	-\$150 / cf / 1-time for shelf ready -Varies / Costs for preparation / remediation on case-by-case.	-Case-by case	1996
	-No longer accepting from outside.	-No longer charge fees.	-\$301.80 / cf / 1- time	1980s
Texas	-\$250 / Minimum -\$333.33 / 1/3 shelf 2 curation boxes (14.875 x 10.5 x 5.25 in.) / 1-time / In- perpetuity -\$666.66 / 2/3 shelf 4 curation boxes -\$1000 / shelf 6 curation boxes SPECIAL COLLECTIONS: -\$200 / Minimum -\$250 / 1/4 shelf 1 curation box (20x16x5 in.) -\$500 / 1/2 shelf 2 curation boxes -\$750 / 3/4 shelf 3 curation boxes -\$1000 / 1 shelf 4 curation boxes	-Not contacted.	-Not contacted.	1997
	-\$585 / box / 1-time / In-perpetuity -\$55 / box / Processing	-\$585 / cf / 1-time (Minimum initial processing fee w/ built-in long-term maintenance) -Unknown dollar amount / Deaccessioning	-\$585 / cf / 1-time (50 years)	1991

	-\$480 / 1/3 shelf (1 curation box, 18"x 11"x 6") / 1-time / In- perpetuity -\$960 / 2/3 shelf (2 curation boxes) -\$1440 / 1 shelf (3 curation boxes)	-\$1140 / drawer / 1-time (Charges per drawer or per shelf [3 boxes])	-\$560-700 / drawer / 1-time	Early 1970s
	-\$2000-4000 / Annual / Collection -No longer accepting from outside.	-Curation services suspended Jan. 2002, except for Office of Public Archaeology (OPA) and Dept. of Anthropology Field School collections due to shortage of space.	-\$300 / box/ 1-time	1987
	-\$75 / Annual agreement / Even w/o deposit -\$350 / cf / 1-time / In-perpetuity	-No fees.	-\$250 / cf / 1-time -\$50 / curation agreement	1987
Utah	-\$390 / cf / 1-time / In-perpetuity -\$625 / cf / 1-time / In-perpetuity (Hazardous collection)	-\$350 / cf shelf-ready / 1-time -No dollar amount given / Estimated cost if not per guidelines / processing fee.	-Not contacted.	1991
	-\$424.71 / 1.3 cf / 1- time / In-perpetuity -\$50 / Processing fee -\$467.18 / 1-time Jan. 2009.	-\$297 / box / 1-time, includes: -\$70 processing -\$200 long-term care -\$27 overhead	-\$295 / cf / 1-time	1987
	-\$400 / cf / 1-time / In-perpetuity	-\$400 / cf / 1-time -\$50 / Annual curation agreement -\$25 / cf / Annual -\$5,000 / Annual / BLM & USFS	-Not contacted.	1987
	-\$400 / cf / 1-time / In-perpetuity	-Not contacted.	-Not contacted.	1980s
Vermont	-\$305 / box / 1-time / In-perpetuity	-\$162 / box / 1-time. -Figured at \$100 / box + \$30 / hr for two hours to inspect each box & \$2 / box to cover transfer of box to a future facility.	-\$37.63 / box / 1- time	1979
	-\$300 / box / 1-time / In-perpetuity	-Didn't exist.	-Didn't exist.	2006
Virginia	-\$350 / box / 1-time / In-perpetuity	-Not contacted. However, was \$150 / box.	-Didn't exist.	2002
	-\$227 / box / 1-time / In-perpetuity	-\$227 / box / 1-time	-\$227 / box / 1- time	1993
	-\$350 / box / 1-time / In-perpetuity	-\$150 / box / 1-time	-\$75 / box / 1-time	Mid 1980- 90s

Washington	-\$500 / cf / 1-time / In-perpetuity -\$6.50 / cf / Annual	-\$300 / cf up to \$25 / cf / 1-time -\$50 / cf / Accession (shelf- ready) -\$5 / cf w/ minimum \$25 / yr / Annual for long-term curation -\$5 / month / Monthly fees for short-term curation	-\$300 / cf up to \$25 / cf / 1-time -\$50 / accession fee (shelf-ready) -\$5 / cf / annual, long-term -\$5 / month, short- term	1996-7
	Federal / Held in trust: -\$300 / box / 1-time / In-perpetuity -\$65 / cf / Annual Not indeeded to repository: -\$1500 / cf / 1-time / In-perpetuity	-\$300 / cf / Incoming -\$65 / cf / Annual -\$1500 / cf / 1-time in perpetuity endowment -No dollar amount provided / Hourly rate to re-house collection and long-term fee	-Not contacted.	1989
West Virginia	-No fees, but examining possibility.	-No fees.	-No fees.	N/A
	-\$1000 / cf / 1-time / In-perpetuity, plus -\$54 / Cost of labor -\$10 / Fringe benefits -\$25 / Materials	-\$300 / box, plus -\$54 Labor -\$10 Fringe benefits (personnel related expense) -\$25 Supplies -\$179 Indirect costs (physical plant maintenance & contract administration)	-Not contacted.	1980s
Wisconsin	-No longer accepting.	-\$70 / cf / 1-time -No current standard fee structure as have not accepted any new curation agreements w/ federal agencies since 1997. Not accepting new materials for which it cannot gain title. If changes in the future will possibly be a renewable fee structure.	-\$70 / cf / 1-time	1980s
Wyoming	-\$1000 / (12 x 16 x 10.5 in.) box / 1-time / In-perpetuity -\$500 / 1/2-1/4 box	-\$1000 / 0.35-1.08 cf / 1-time -\$500 / box (0.35 cf) minimum / Minimum / 1-time	-\$50 / half-box - \$150 / box / 1-time \$20.326 / hr overhead	1980s