Grand Canyon River Office



8 Year Update Oct-30-2013

-by Steve Sullivan

Rescheduled Trips Due to the Government Shutdown

Commercial (9 Rescheduled to 2014) May 13, May 28, Jun 11, Jun 22, Jun 27, Jul 12, Aug 1, Oct 13

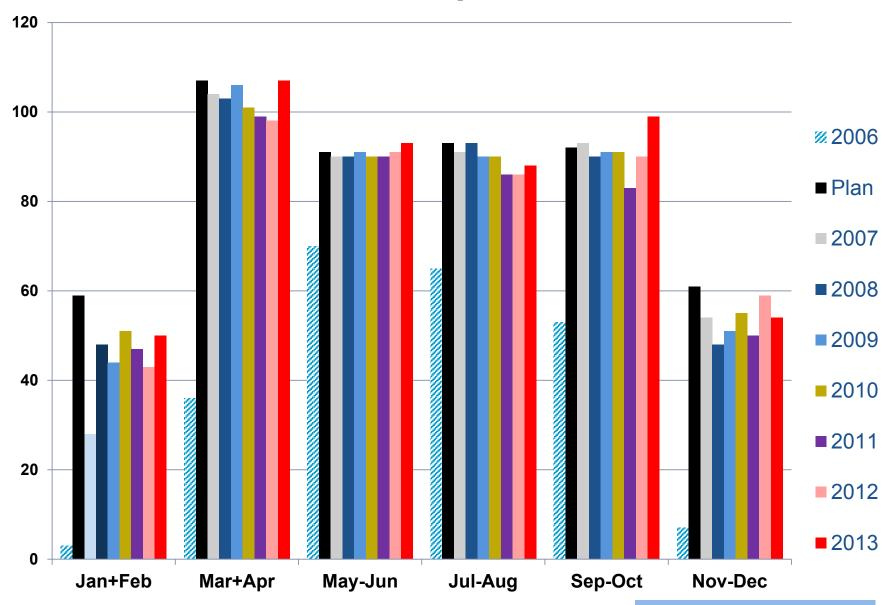
Noncommercial (17 Affected Trips)

- 4 launched after the park opened
- 11 rescheduled:
 - 2014: May 18, Sep 16, 22, 28, 30, Oct 6, 12
 - 2015: May 17, Sep 15, 22, 29
- 2 more will schedule by end of year.

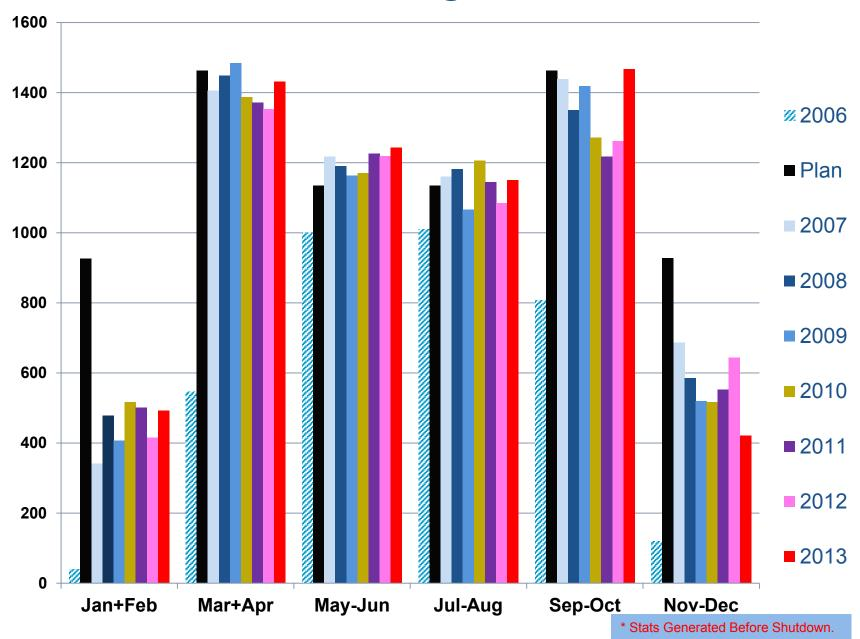
Preliminary 2013 River Statistics

			C	ommercia	ıl	No	ncommerc	cial
Calendar Y	Calendar Year 2013		Motor	Non- motor	Total	Standard	Small	Total
		Summer	60,167	27,296	87,463	27,757	6,565	34,322
Hear Dave	Total	Shoulder	8,107	13,652	21,759	42,637	1,744	44,381
User Days To	IOtai	Winter	0	0	0	19,328	0	19,328
		Full Year	68,274	40,948	109,222	89,722	8,309	98,031
		Summer	er 357 120 477 122 59	181				
Trine Launching	Total	Shoulder	62	73	135	178	15	193
Trips Launching Tot	IOlai	Winter	0	0	0	109	0	109
		Full Year	419	193	612	409	74	483
		Summer	11,966	3,325	15,291	1,952	441	2,393
Recreational	Total	Shoulder	1,444	1,267	2,711	2,576	113	113 2,689
Passengers	Total	Winter	0	0	0	996	0	996
		Full Year	13,410	4,592	18,002	5,524	554	6,078

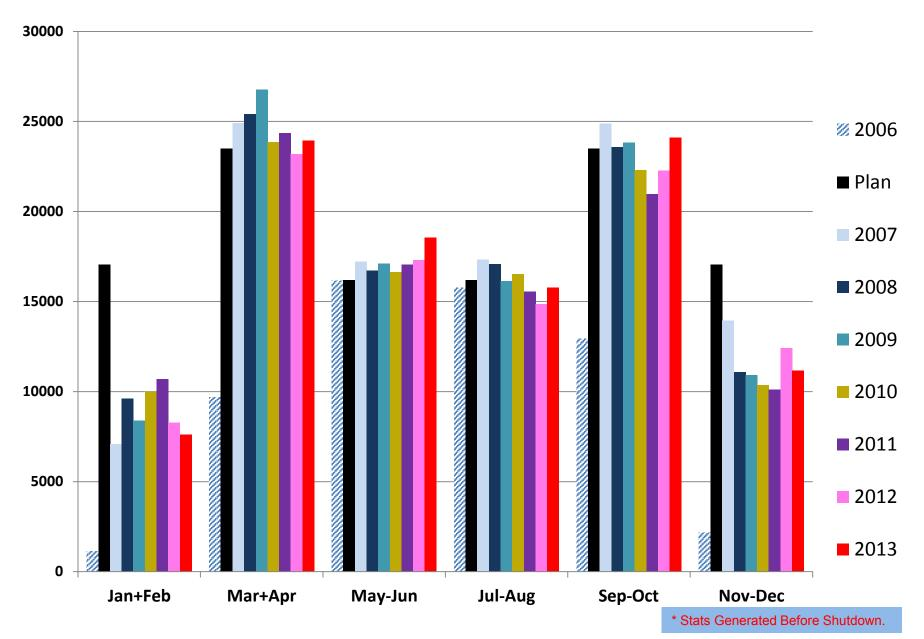
Noncommercial **Trips** – 8 Year Perspective



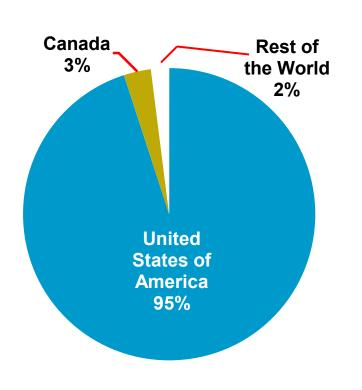
Noncommercial Passengers – 8 Year Perspective



Noncommercial **User-Days** – 8 Year Perspective



Countries Where Applicants are From

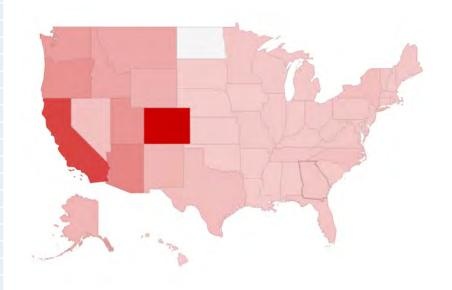




Lottery Applicants by State

(all 2013 Lotteries)

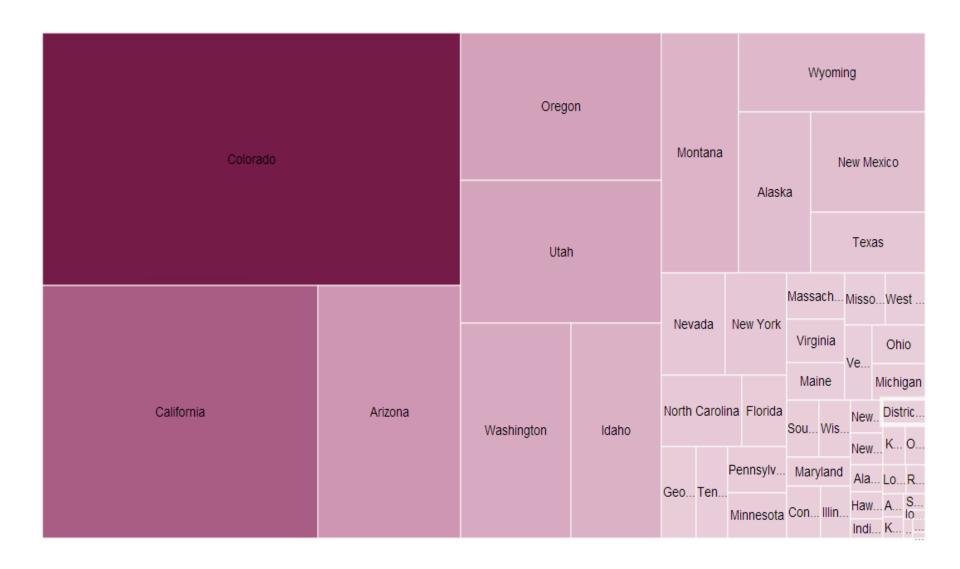
Applications	State
1,108	Colorado
731	California
382	Arizona
310	Oregon
300	Utah
250	Washington
207	Idaho
194	Montana
155	Wyoming
122	Alaska
120	New Mexico
74	Texas
68	Nevada
66	New York
60	North Carolina
34	Florida
34	Georgia
31	Tennessee
29	Pennsylvania
29	Minnesota
28	Massachusetts
26	Virginia
23	Maine
22	Missouri
22	West Virginia



Applications	State
22	Vermont
22	Ohio
21	Michigan
19	South Carolina
19	Wisconsin
19	Maryland
19	Connecticut
17	Illinois
11	New Hampshire
11	New Jersey
10	District of Columbia
10	Kentucky
9	Oklahoma
9	Alabama
9	Hawaii
7	Indiana
7	Louisiana
6	Rhode Island
5	Arkansas
5	Kansas
4	South Dakota
2	Iowa
2	Nebraska
2	Mississippi
1	Delaware

Lottery Applicants by State

(all 2013 Lotteries)

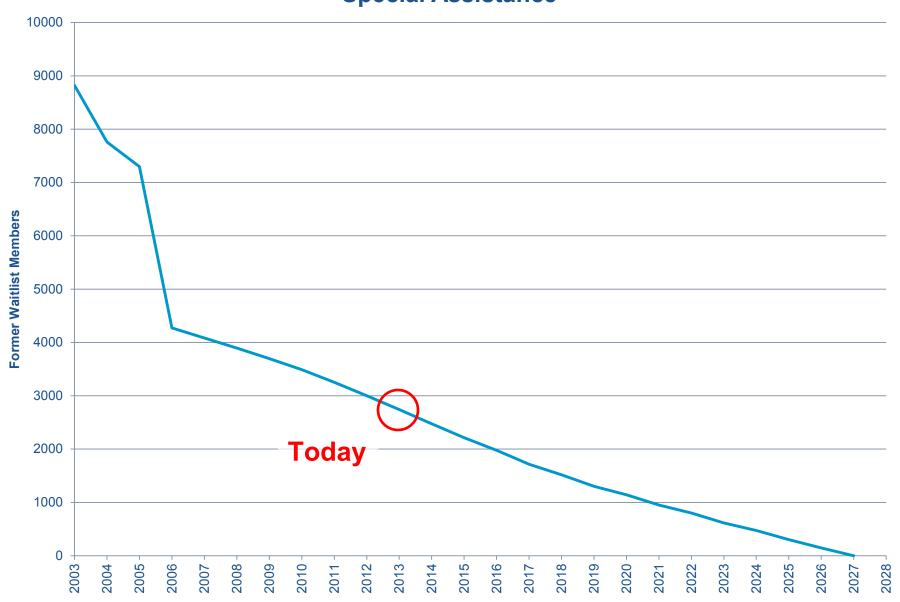


Special Assistance for Eligible Former Waitlist Members

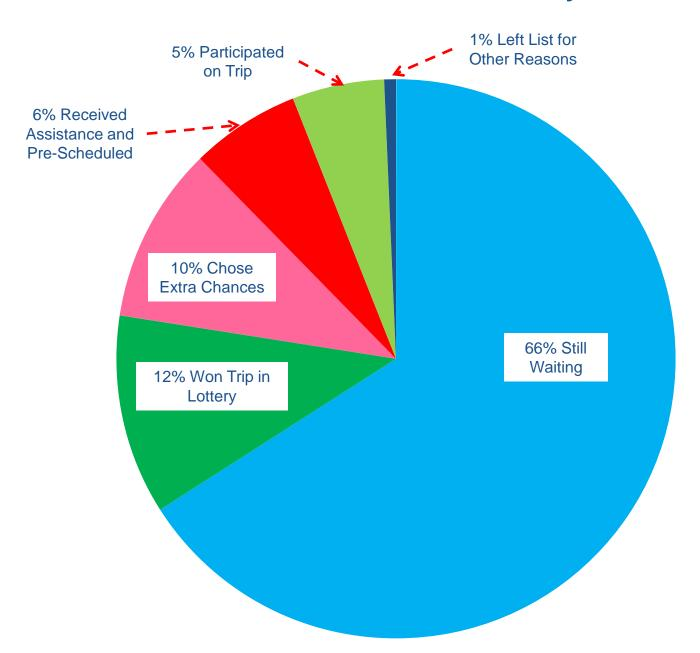
	Year In Which			
If person's 2005	They Will Be	Can Pre	Total Who	
waitlist number was	Given	Schedule	Still Qualify	
between	Assistance	Trips From:	for this Help	
05#00001 - 05#00705	2007	2008-2012	0 - Completed	
05#00706 - 05#00915	2008	2009-2013	0 - Completed	
05#00916 - 05#01129	2009	2010-2014	0 - Completed	
05#01130 - 05#01358	2010	2011-2015	0 - Completed	
05#01359 - 05#01598	2011	2012-2016	0 - Completed	
05#01599 - 05#01842	2012	2013-2017	0 - Completed	
05#01843 - 05#02096	2013	2014-2018	0 - Completed	
05#02097 - 05#02365	2014	2015-2019	127 - Now	
05#02366 - 05#02648	2015	2016-2020	159	
05#02649 - 05#02945	2016	2017-2021	147	
05#02946 - 05#03253	2017	2018-2022	173	
05#03254 - 05#03576	2018	2019-2023	167	
05#03577 - 05#03909	2019	2020-2024	182	
05#03910 - 05#04255	2020	2021-2025	166	
05#04256 - 05#04618	2021	2022-2026	200	
05#04619 - 05#04990	2022	2023-2027	198	
05#04991 - 05#05377	2023	2024-2028	220	
05#05378 - 05#05781	2024	2025-2029	213	
05#05782 - 05#06206	2025	2026-2030	236	
05#06207 - 05#06648	2026	2027-2031	258	
05#06649 - 05#07104	2027	2028-2032	250	
05#07105 - 05#07296	2028	2029-2033	110	

2806

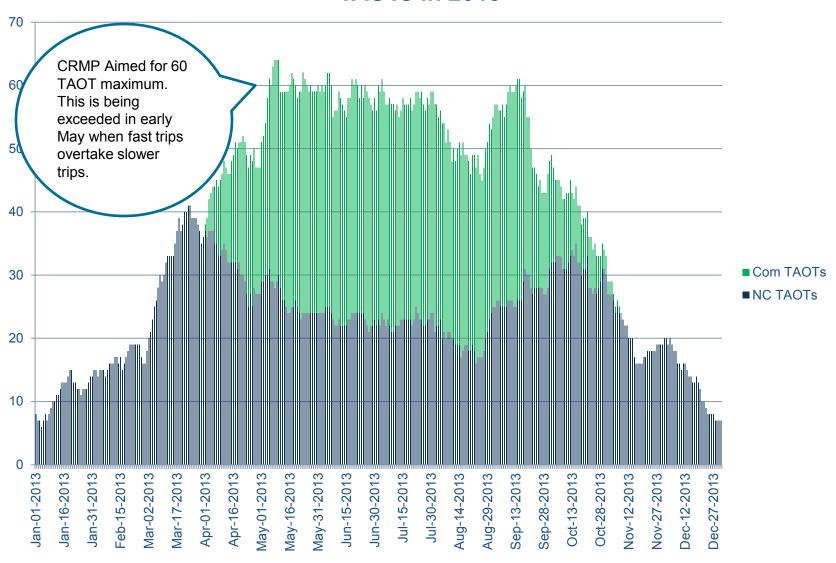
Prediction for Former Waitlist Members Remaining Eligible for Special Assistance



How 4,274 Who Transferred to Lottery Have Fared



TAOTs in 2013



Possible Changes to Noncommercial Permit System

Show Cancellations Modify lottery site to show cancellations when they occur to give advance notice before lotteries are announced.

Schedule Lotteries • Schedule Lotteries at regular times each month (e.g. every 2nd Tues-Thurs)

2x Chances

• Encourage the listing of PATLs (Potential Alternate Trip Leaders) by doubling points on lottery applications that list PATLs. Currently only 18% of applicants list PATLs.

Maximum Trip Lengths • To help with TAOTS, shorten the <u>noncommercial</u> maximum trip lengths from 21 to 18* for the last half of April and increase the maximum trip lengths from 18-21 for the last half of September.

Cancellations Occurring Within 1 Month of Launch

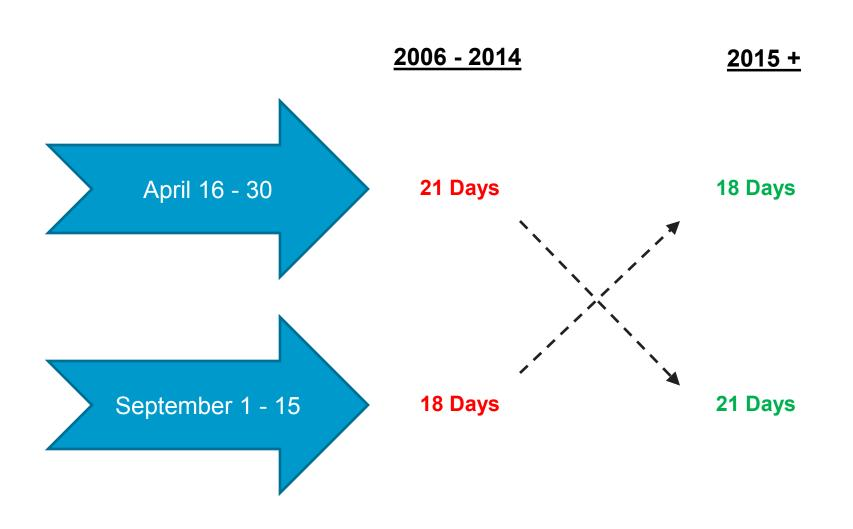
(red = launch remained unfilled)

Season
Shoulder Summer Winter

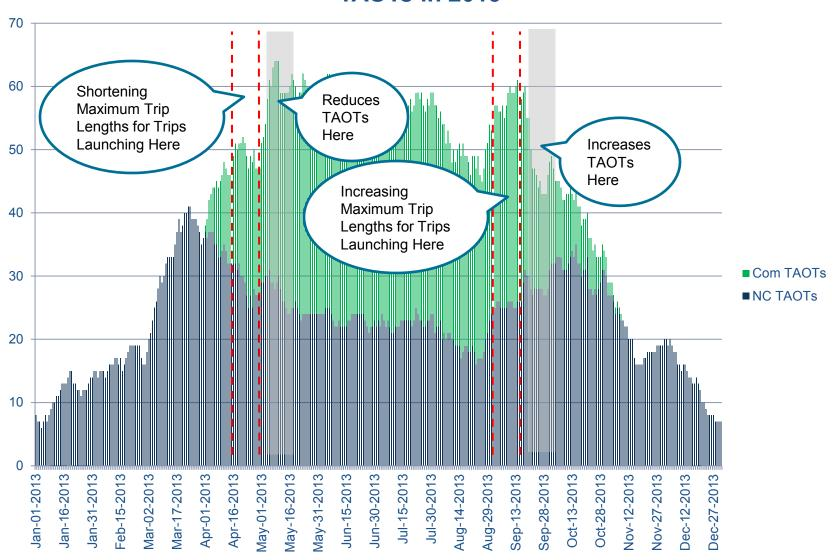
Chart does not include cancellations occurring within 1 week of winning.

Most unused launches result from cancellations occurring within 1 month of launch.

Potential Maximum Trip Length Change for Noncommercial Non-motor Trips



TAOTs in 2013



Questions?

