# Grand Canyon River Statistics Calendar Year 2009

Steve Sullivan, Permits Program Manager 3/9/2010

Grand Canyon River Office Statistics, Calendar Year 2009, Page 1 of 8

Projected Totals from CRMP EIS				Commercial			Noncommercial		
Projected Totals	from C	RMP EIS	Motor	Nonmotor	Total	Standard	Small	Total	
		Summer	67,329	24,580	91,909	27,142	5,266	32,407	
User Days	Total	Shoulder	9,584	14,007	23,591	45,547	1,445	46,992	
USEI Days	TOtal	Winter	0	0	0	34,087	0	34,087	
		Full Year	76,913	38,587	115,500	106,776	6,710	113,486	
		Summer	369	107	476	123	62	185	
Trips Launching	Total	Shoulder	60	62	122	184	15	199	
The Launching		Winter	0	0	0	120	0	120	
		Full Year	429	169	598	427	77	503	
		Summer	11,511	2,874	14,385	1,901	369	2,270	
Recreational	Total	Shoulder	1,666	1,556	3,221	2,836	90	2,926	
Passengers	Total	Winter	0	0	0	1,855	0	1,855	
0		Full Year	13,177	4,430	17,606	6,592	459	7,051	

# **Projected Totals from CRMP EIS**

# **Actual Totals from Calendar Year 2009**

Calendar Year 2009				Commercial			Noncommercial		
Calenuar	Calendar Year 2009		Motor	Nonmotor	Total	Standard	Small	Total	
		Summer	54,760	26,587	81,347	26,215	6,623	32,838	
User Days	Total	Shoulder	8,009	13,492	21,501	48,045	2,153	50,198	
User Days	TOLAT	Winter	0	0	0	18,949	0	18,949	
		Full Year	62,769	40,079	102,848	93,209	8,776	101,985	
		Summer	349	119	468	120	61	181	
Trips Launching	Total	Shoulder	60	64	124	182	15	197	
Trips Launching		Winter	0	0	0	95	0	95	
		Full Year	409	183	592	397	76	473	
		Summer	10,854	3,012	13,866	1,788	441	2,229	
Recreational	Total	Shoulder	1,416	1,164	2,580	2,785	118	2,903	
Passengers	rotar	Winter	0	0	0	927	0	927	
		Full Year	12,270	4,176	16,446	5,500	559	6,059	

# Difference

Difference			Commercial			Noncommercial		
Differe	ence		Motor	Nonmotor	Total	Standard	Small	Total
		Summer	-12,569	2,007	-10,562	-927	1,357	431
User Days	Total	Shoulder	-1,575	-515	-2,090	2,498	708	3,206
User Days	TOLAT	Winter	0	0	0	-15,138	0	-15,138
		Full Year	-14,144	1,492	-12,652	-13,567	2,066	-11,501
		Summer	-20	12	-8	-3	-1	-4
Trine Levreshine	Total	Shoulder	0	2	2	-2	0	-2
Trips Launching		Winter	0	0	0	-25	0	-25
		Full Year	-20	14	-6	-30	-1	-30
Recreational		Summer	-657	138	-519	-113	72	-41
	Total	Shoulder	-250	-392	-641	-51	28	-23
Passengers		Winter	0	0	0	-928	0	-928
-		Full Year	-907	-254	-1,160	-1,092	100	-992

Grand Canyon River Office Statistics, Calendar Year 2009, Page 2 of 8

		Noncomercial Trips			
Diamond Calendar Y		Trips Launching before	Trips Launching at		
			Diamond	Diamond	Total
		Summer	2,001	1,932	3,933
	Total	Shoulder	1,752	2,387	4,139
User Days	Total	Winter	1,051	469	1,520
		Full Year	4,804	4,788	9,592
		Summer	54	37	91
Trips Launching	Total	Shoulder	25	50	75
	TOLAT	Winter	41	11	52
		Full Year	120	98	218
		Summer	609	491	1,100
Recreational	Total	Shoulder	336	586	922
Passengers	Total	Winter	340	102	442
		Full Year	1,285	1,179	2,464

# **Diamond Creek to Lake Mead**

			Apps A	ccepted		Avail	Total
	Title	For Year	From	То	Run Date	Dates	Apps
1	2009 Follow-up Lottery, 1/13/2009	2009	1/9/2009	1/13/2009	1/13/2009	22	246
2	2009 Follow-up Lottery, 1/21/2009	2009	1/15/2009	1/21/2009	1/21/2009	11	208
3	2010 Main Lottery, February 2009	2010	1/1/2009	1/24/2009	1/25/2009	266	3381
4	2009 Follow-up Lottery, 1/30/2009	2009	1/27/2009	1/30/2009	1/30/2009	4	184
5	2009 Follow-up Lottery, 2/13/2009	2009	2/12/2009	2/13/2009	2/13/2009	10	293
6	2009 Follow-up Lottery, 2/19/2009	2009	2/18/2009	2/19/2009	2/19/2009	5	198
7	2009 Follow-up Lottery, 4/03/2009	2009	3/31/2009	4/3/2009	4/3/2009	7	156
8	2009 Follow-up Lottery, 4/10/2009	2009	4/3/2009	4/10/2009	4/10/2009	13	362
9	2010 Follow-up Lottery, 4/10/2009	2010	3/31/2009	4/10/2009	4/10/2009	62	1050
10	2009 Follow-up Lottery, 4/29/2009	2009	4/27/2009	4/29/2009	4/29/2009	9	151
11	2010 Follow-up Lottery, 4/29/2009	2010	4/27/2009	4/29/2009	4/29/2009	31	334
12	2009 Follow-up Lottery, 5/14/2009	2009	5/11/2009	5/14/2009	5/14/2009	14	168
13	2009 Follow-up Lottery, 6/03/2009	2009	6/1/2009	6/3/2009	6/3/2009	7	274
14	2009 Follow-up Lottery, 7/23/2009	2009	7/20/2009	7/23/2009	7/23/2009	12	218
15	2009 Follow-up Lottery, 8/20/2009	2009	8/17/2009	8/20/2009	8/20/2009	14	97
16	2010 Follow-up Lottery, 8/20/2009	2010	8/17/2009	8/20/2009	8/20/2009	20	43
17	2009 Follow-up Lottery, 9/03/2009	2009	9/1/2009	9/3/2009	9/3/2009	11	84
18	2010 Follow-up Lottery, 9/03/2009	2010	9/1/2009	9/3/2009	9/3/2009	10	20
19	2009 Follow-up Lottery, 10/02/2009	2009	10/1/2009	10/2/2009	10/2/2009	1	5
20	2009 Follow-up Lottery, 10/08/2009	2009	10/5/2009	10/8/2009	10/8/2009	13	16
21	2010 Follow-up Lottery, 10/08/2009	2010	10/5/2009	10/8/2009	10/8/2009	8	34
22	2009 Follow-up Lottery, 11/05/2009	2009	11/2/2009	11/5/2009	11/5/2009	10	6
23	2010 Follow-up Lottery, 11/5/2009	2010	11/2/2009	11/5/2009	11/5/2009	11	456
24	2009 Follow-up Lottery, 11/17/2009	2009	11/16/2009	11/17/2009	11/17/2009	1	0
25	2009 Follow-up Lottery, 11/19/2009	2009	11/16/2009	11/19/2009	11/19/2009	7	2
26	2010 Follow-up Lottery, 11/19/2009	2010	11/16/2009	11/19/2009	11/19/2009	9	421

Lotteries run in Calendar Year 2009 for Noncommercial River Trips (Lees Ferry to Diamond Creek):

# **Lottery Profiles in 2009**

- 18,581 Total Individuals Who Have Created Profiles in the Lottery System.
- 17,110 Number who wish to be notified by email about the Annual Lotteries.
- 3,826 Number who had bonus points at the end of 2009.

# **People Who Applied in 2009**

- 8,441 Total Lottery Applications Submitted in 2009
- 4,163 Total Individuals that Applied
  - 2,461 Applied 1 time.
    - 782 Applied 2 times.
    - 357 Applied 3 times.
    - 197 Applied 4 times.
    - 132 Applied 5 times.
    - 66 Applied 6 times.
    - 48 Applied 7 times.
    - 41 Applied 8 times.
    - 28 Applied 9 times.
    - 21 Applied 10 times.
    - 10 Applied 11 times.
    - 7 Applied 12 times.
    - 6 Applied 13 times.
    - 3 Applied 14 times.
    - 3 Applied 15 times.
    - 1 Applied 16 times.

# Where Lottery Applicants Are From



Country	Number of Applications
United States of America	3,991
Canada	86
United Kingdom	10
Ireland	7
Czech Republic	6
New Zealand	5
Germany	4
Italy	4
Norway	4
France	3
Spain	3
Australia	2
Austria	2
Mexico	2
Netherlands	2
Switzerland	2
China	1
Finland	1
Poland	1
Saudi Arabia	1
Slovakia	1
Sweden	1
Uruguay	1
Uzbekistan	1

Grand Canyon River Office Statistics, Calendar Year 2009, Page 6 of 8

# Where USA Lottery Applicants are From



State	Number of Applications
Colorado	1031
California	462
Arizona	358
Utah	290
Oregon	262
Washington	229
Montana	172
Idaho	170
Wyoming	136
New Mexico	115
Alaska	102
Texas	51
Nevada	50
New York	48
North Carolina	43
Virginia	34
Massachusetts	32
Maryland	26
Florida	25
Maine	22
Missouri	20
New Jersey	19
Pennsylvania	19
Tennessee	19
Georgia	18

Γ

State	Number of Applications
South Carolina	18
Illinois	17
Michigan	17
Minnesota	17
West Virginia	16
Connecticut	15
Ohio	14
Kentucky	12
Wisconsin	11
Arkansas	10
Oklahoma	10
District Of Columbia	8
Hawaii	8
Indiana	8
Louisiana	8
Vermont	8
Alabama	6
New Hampshire	5
South Dakota	5
Nebraska	4
lowa	3
Rhode Island	2
Delaware	1
Mississippi	1

# Public Compliance with the One Trip Per Year rule

Analysis of the commercial and noncommercial passenger lists for calendar year 2009 shows widespread compliance with the one trip per year rule. There were no repeat-use occurrences among commercial users, and there were no repeat-use occurrences among noncommercial users. We did find a single case where a person went on both a single commercial and a single noncommercial trip in 2009 – information regarding this person has been passed to law enforcement.

National Park Service U.S. Department of Interior Grand Canyon National Park River Permits Office grca\_riv@nps.gov P.O. Box 129 Grand Canyon, AZ 86023

(800) 959-9164 phone (928) 638-7884 fax www.nps.gov/grca

# Noncommercial River Lottery Statistics For Trips Launching In Calendar Year 2009

Main Lottery:

• Feb-27-2008

Follow-up Lotteries:

- Mar-25-2008
- Aug-5-2008
- Sep-3-2008
- Oct-7-2008
- Oct-15-2008
- Oct-27-2008
- Jan-13-2009
- Jan-21-2009
- Jan-30-2009
- Feb-13-2009
- Feb-19-2009
- Apr-3-2009
- Apr-10-2009
- Apr-29-2009
- May-14-2009
- Jun-3-2009
- Jul-23-2009
- Aug-20-2009

- Sep-3-2009
- Oct-2-2009
- Oct-8-2009
- Nov-5-2009
- Nov-17-2009
- Nov-19-2009



			Total chances from all	,
		Number of applications	applications that listed this	The application that won this date had
Launch Date	Size	listing this date	date	this many chances
2009-01-01	Standard Size	4	16	5
2009-01-02	Standard Size	4	16	5
2009-01-03	Standard Size	4	16	1
2009-01-04	Standard Size	3	15	5
2009-01-05	Standard Size	4	9	2
2009-01-06	Standard Size	None	,	_
2009-01-07	Standard Size	None		
2009-01-08	Standard Size	None		
2009-01-09	Standard Size	None		
2009-01-10	Standard Size	1	1	1
2009-01-10	Standard Size	3	3	1
2009-01-12	Standard Size	3	11	1
2009-01-12	Standard Size	2	6	5
2009-01-13	Standard Size	3	11	5
2009-01-14	Standard Size	3	7	5
2009-01-16	Standard Size	2	7	2 5
2009-01-17	Standard Size		/	3
2009-01-18 2009-01-19	Standard Size Standard Size	None 1	5	E
		1	5	5
2009-01-20	Standard Size	None		
2009-01-21	Standard Size	None		
2009-01-22	Standard Size	None		-
2009-01-23	Standard Size	2	6	5
2009-01-24	Standard Size	None		
2009-01-25	Standard Size	None		
2009-01-26	Standard Size	None		
2009-01-27	Standard Size	None		
2009-01-29	Standard Size	None		
2009-01-30	Standard Size	2	6	5
2009-02-01	Standard Size	3	15	5
2009-02-02	Standard Size	5	17	1
2009-02-03	Standard Size	2	2	1
2009-02-04	Standard Size	None		
2009-02-05	Standard Size	None		
2009-02-08	Standard Size	1	1	1
2009-02-09	Standard Size	None		
2009-02-10	Standard Size	3	10	4
2009-02-11	Standard Size	2	9	5
2009-02-12	Standard Size	2	11	5
2009-02-15	Standard Size	4	9	1
2009-02-16	Standard Size	4	12	5
2009-02-17	Standard Size	4	17	3
2009-02-18	Standard Size	9	26	5
2009-02-19	Standard Size	10	28	5
2009-02-23	Standard Size	12	28	1
2009-02-26	Standard Size	21	51	13
2009-02-27	Standard Size	25	55	1
2009-03-02	Standard Size	25	85	5
2009-03-03	Standard Size	32	122	5
2009-03-03	Standard Size	same	same	5
2009-03-04	Standard Size	36	139	11
2009-03-04	Standard Size	same	same	5
2009-03-05	Standard Size	36	125	5
2009-03-05	Standard Size	same	same	5
2007 05 05	Standard SiLC	Sume	Juille	5

# Grand Canyon National Park -- River Permits Office Statistics from 2009 Main Lottery run on February 27, 2008

Size Standard Size	Number of applications listing this date 38 same 13 17 31 same 18 same 31 same	applications that listed this date 146 same 49 54 113 same 62 same	The application that won this date had this many chances
Standard Size Standard Size	38 same 13 17 31 same 18 same 31	146   same   49   54   113   same   62   same	1 1 5 1 5 2
Standard Size Standard Size	same 13 17 31 same 18 same 31	same 49 54 113 same 62 same	1 5 1 5 2
Standard Size Standard Size Standard Size Standard Size Standard Size Standard Size Standard Size Standard Size Standard Size Standard Size	13 17 31 same 18 same 31	49 54 113 same 62 same	5 1 5 2
Standard Size Standard Size Standard Size Standard Size Standard Size Standard Size Standard Size Standard Size Standard Size	17 31 same 18 same 31	54 113 same 62 same	1 5 2
Standard Size Standard Size Standard Size Standard Size Standard Size Standard Size Standard Size Standard Size	31 same 18 same 31	113 same 62 same	5 2
Standard Size Standard Size Standard Size Standard Size Standard Size Standard Size Standard Size	same 18 same 31	same 62 same	2
Standard Size Standard Size Standard Size Standard Size Standard Size Standard Size	18 same 31	62 same	
Standard Size Standard Size Standard Size Standard Size Standard Size	same 31	same	17
Standard Size Standard Size Standard Size Standard Size	31		14
Standard Size Standard Size Standard Size			5
Standard Size Standard Size	same	110	5
Standard Size		same	4
	19	54	5
	same	same	1
Standard Size	18	39	1
Standard Size	same	same	5
			3
		-	1
			5
			5
			5
			5
			5
			<u>5</u> 19
			19
			11
	*		5
			5
			3
			5
			9
			5
			5
			14
Standard Size		454	2
Standard Size	84	442	5
Standard Size	89	529	5
Standard Size	103	615	5
Small Size	51	192	1
Standard Size	None		
Small Size	48	175	12
Standard Size	160	852	2
Small Size	48	175	12
Small Size	41	141	1
Small Size	49	143	5
Small Size	36	113	3
Small Size	44	117	5
Standard Size	192	1113	5
Standard Size	174	962	3
Small Size		167	5
			44
			5
			13
			5
			2
			5
			15 5
	Standard Size Standard Size Small Size Standard Size Standard Size Small Size Small Size Small Size Small Size Small Size Small Size Small Size Standard Size Standard Size	Standard Size22Standard Size27Standard Size29Standard Size29Standard Size30Standard Size30Standard Size30Standard Size37Standard Size37Standard Size37Standard Size37Standard Size37Standard Size37Standard Size62Standard Size62Standard Size62Standard Size49Standard Size92Standard Size92Standard Size87Standard Size87Standard Size89Standard Size89Standard Size51Standard Size51Standard Size103Small Size48Standard Size48Standard Size48Standard Size160Small Size49Small Size44Small Size44Standard Size192Standard Size174Small Size52Standard Size172Small Size62Standard Size213Small Size58Standard Size214Small Size214Small Size214	Standard Size 22 52   Standard Size 27 128   Standard Size 19 96   Standard Size 29 129   Standard Size 30 111   Standard Size 30 111   Standard Size 30 111   Standard Size 30 111   Standard Size same same   Standard Size 37 193   Standard Size same same   Standard Size same same   Standard Size 62 263   Standard Size same same   Standard Size same same   Standard Size 49 235   Standard Size same same   Standard Size 92 370   Standard Size 92 370   Standard Size 87 454   Standard Size 89 529   Standard Size 103 615   Smal

			Total chances from all	
		Number of applications	applications that listed this	The application that won this date had
Launch Date	Size	listing this date	date	this many chances
2009-05-14	Standard Size	181	946	17
2009-05-21	Standard Size	186	1030	17
2009-05-22	Small Size	40	168	5
2009-05-22	Standard Size	149	819	14
2009-05-24	Standard Size	145	767	16
2009-05-26	Small Size	34	133	4
2009-05-26	Standard Size	161	843	5
2009-05-28	Small Size	29	118	5
2009-05-30	Small Size	18	90	5
2009-05-30	Standard Size	151	861	12
2009-05-31	Standard Size	144	818	8
2009-06-03	Small Size	31	121	12
2009-06-05	Small Size	27	111	1
2009-06-05	Standard Size	233	1274	5
2009-06-11	Small Size	25	94	4
2009-06-11	Standard Size	265	1562	44
2009-06-12	Standard Size	243	1550	12
2009-06-13	Small Size	23	102	12
2009-06-15	Small Size	38	135	11
2009-06-16	Standard Size	320	1872	16
2009-06-17	Small Size	37	159	15
2009-06-21	Small Size	None	*** Not Available Claimed	in Transition Pre-Scheduling***
2009-06-24	Standard Size	300	1676	5
2009-06-25	Small Size	48	230	4
2009-06-26	Standard Size	270	1624	5
2009-06-27	Small Size	30	148	5
2009-06-29	Small Size	48	208	5
2009-07-07	Small Size	30	173	5
2009-07-09	Small Size	30	148	1
2009-07-11	Standard Size	227	1315	12
2009-07-15	Small Size	23	133	16
2009-07-18	Standard Size	156	929	5
2009-07-20	Standard Size	209	1176	5
2009-07-21	Small Size	32	157	12
2009-07-21	Standard Size	145	839	4
2009-07-22	Standard Size	124	718	5
2009-07-23	Small Size	19	95	5
2009-07-23	Standard Size	112	635	5
2009-07-25	Small Size	11	58	5
2009-07-27	Small Size	18	94	9
2009-07-29	Small Size	16	71	5
2009-07-29	Standard Size	94	566	10
2009-07-30	Standard Size	65	439	4
2009-07-31	Small Size	16	74	5
2009-07-31	Standard Size	96	616	12
2009-08-05	Standard Size	136	759	5
2009-08-07	Standard Size	83	464	10
2009-08-08	Small Size	20	88	5
2009-08-08	Standard Size	68	388	5
2009-08-12	Standard Size	53	282	23
2009-08-13	Standard Size	35	253	44
2009-08-14	Small Size	15	54	2
2009-08-15	Standard Size	51	289	5
2009-08-18	Small Size	12	51	5
2009-08-18	Standard Size	47	278	5
2009-08-19	Standard Size	56	296	9
2009-08-20	Small Size	14	55	9

			Total chances from all	
		Number of applications	applications that listed this	The application that won this date had
Launch Date	Size	listing this date	date	this many chances
2009-08-24	Small Size	21	88	5
2009-08-26	Small Size	24	84	5
2009-08-26	Standard Size	65	348	5
2009-08-27	Standard Size	71	357	5
2009-08-28	Small Size	25	101	5
2009-08-30	Small Size	51	223	10
2009-09-04	Standard Size	158	894	14
2009-09-05	Standard Size	109	687	24
2009-09-09	Standard Size	205	1237	41
2009-09-11	Standard Size	229	1372	17
2009-09-13	Standard Size	279	1578	13
2009-09-23	Standard Size	377	2128	5
2009-09-25	Standard Size	471	2406	11
2009-09-25	Standard Size	same	same	3
2009-09-26	Standard Size	288	1668	13
2009-09-29	Standard Size	451	2217	5
2009-09-29	Standard Size	same	same	1
2009-09-30	Standard Size	331 311	1702 1251	5 2
2009-10-06	Standard Size			
2009-10-09	Standard Size	225 171	931 715	16 14
2009-10-10	Standard Size Standard Size	99		14
2009-10-17 2009-10-21	Standard Size	111	459 445	17
2009-10-21	Standard Size	60	259	5
2009-10-22	Standard Size	105	442	22
2009-10-23	Standard Size	same	same	1
2009-10-23	Standard Size	40	196	5
2009-10-25	Standard Size	27	130	5
2009-10-26	Standard Size	same	109	5
2009-10-27	Standard Size	80	336	5
2009-10-27	Standard Size	same	same	2
2009-10-28	Standard Size	29	128	5
2009-10-29	Standard Size	56	239	5
2009-10-29	Standard Size	same	same	10
2009-10-30	Standard Size	33	119	1
2009-10-31	Standard Size	43	161	5
2009-10-31	Standard Size	same	same	4
2009-11-05	Standard Size	43	131	1
2009-11-06	Standard Size	22	88	5
2009-11-07	Standard Size	16	51	1
2009-11-12	Standard Size	16	44	1
2009-11-13	Standard Size	8	25	5
2009-11-14	Standard Size	3	15	5
2009-11-18	Standard Size	9	29	5
2009-11-19	Standard Size	3	7	1
2009-11-20	Standard Size	4	12	5
2009-11-21	Standard Size	2	2	1
2009-11-23	Standard Size	4	8	1
2009-11-24	Standard Size	None		
2009-11-25	Standard Size	4	12	5
2009-11-26	Standard Size	3	11	5
2009-11-27	Standard Size	None		
2009-11-28	Standard Size	None		
2009-11-29	Standard Size	None		
2009-11-30	Standard Size	None	_	-
2009-12-01	Standard Size	5	5	1
2009-12-02	Standard Size	5	9	1

Launch Date	Size	Number of applications listing this date	Total chances from all applications that listed this date	The application that won this date had this many chances
2009-12-03	Standard Size	3	7	1
2009-12-04	Standard Size	None		
2009-12-05	Standard Size	None		
2009-12-06	Standard Size	None		
2009-12-07	Standard Size	1	10	10
2009-12-08	Standard Size	None		
2009-12-09	Standard Size	3	16	1
2009-12-10	Standard Size	None		
2009-12-11	Standard Size	None		
2009-12-12	Standard Size	2	2	1
2009-12-13	Standard Size	3	7	1
2009-12-15	Standard Size	3	3	1
2009-12-16	Standard Size	5	9	5
2009-12-17	Standard Size	2	2	1
2009-12-18	Standard Size	7	20	5
2009-12-19	Standard Size	6	20	3
2009-12-20	Standard Size	6	20	5
2009-12-21	Standard Size	6	25	5
2009-12-23	Standard Size	4	18	5
2009-12-24	Standard Size	3	9	5
2009-12-25	Standard Size	2	6	1
2009-12-26	Standard Size	None		
2009-12-27	Standard Size	None		
2009-12-28	Standard Size	None		
2009-12-29	Standard Size	None		
2009-12-30	Standard Size	1	5	5
2009-12-31	Standard Size	1	5	5

Overall: 2,749 applications competing for 251 launch opportunities.

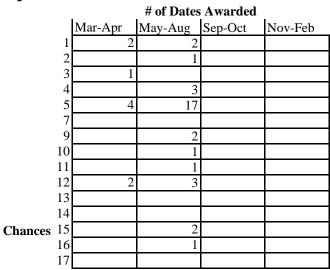
					Stanu		
			# of Dates Requested				
		Mar-Apr	May-Aug	Sep-Oct	Nov-Feb		
	1	566	778	1100	177		
	2	110	367	286	27		
	3	93	238	280	9		
	4	49	204	119	4		
	5	844	2645	1811	156		
	6	1	10	3			
	7	8	33	19	3		
	8		30	10			
	9	21	145	76	2		
	10	49	117	66	4		
	11	26	109	74			
	12	25	114	91			
	13	23	83	71	1		
	14	16	79	52			
Chances	15	23	74	58			
	16	26	83	81	1		
	17	25	97	83			
	18	7	10	7			
	19	5	5	5			
	22		10	5			
	23		10				
	24	1		4			
	25		4	1			
	26		5				
	40			3			
	41			5			
	42		5				
	44	18	14				
	56			5			

#### **Standard Size Trips**

<b>r</b> ~		# of Dates Awarded					
		Mar-Apr	May-Aug	Sep-Oct	Nov-Feb		
	1	6		3	26		
	2	3	1	2	2		
	3	3		1			
	4	1	2	1	1		
	5	27	15	11	30		
	6						
	7						
	8		1				
	9	1	1				
	10		2	1	1		
	11	3		1			
	12		4				
	13		1	2	1		
	14	2	1	2			
Chances	15			1			
	16		2	1			
	17		2	2			
	18						
	19	1					
	22			1			
	23		1				
	24			1			
	25						
	26						
	40						
	41			1			
	42						
	44	1	2				
	51						

### **Small Size Trips**

			# of Dates	Requested	
		Mar-Apr	May-Aug	Sep-Oct	Nov-Feb
	1	177	254		
	2	16	56		
	3	46	38		
	4	23	44		
	5	145	474		
	7	2	1		
	9		24		
1	10		15		
1	11		4		
1	12	5	16		
1	13	5	4		
1	14	1	8		
Chances	15	1	7		
	16	4	6		
1	17		5		



#### How to Read the Tables

If your application had 41 chances in the lottery, then you listed 5 Sep-Oct dates on your application, and you won one of these through the lottery.

# Grand Canyon National Park -- River Permits Office Statistics from 2009 Follow-up Lottery run on March 25, 2008

		Number of applications	Total chances from all applications that listed	The application that won this date
Launch Date	Size	listing this date	this date	had this many chances
2009-01-01	Standard Size	2	10	5
2009-01-02	Standard Size	2	7	5
2009-01-05	Standard Size	none		
2009-01-06	Standard Size	none		
2009-01-07	Standard Size	none		
2009-01-08	Standard Size	none		
2009-01-09	Standard Size	none		
2009-01-10	Standard Size	none		
2009-01-11	Standard Size	none		
2009-01-17	Standard Size	1	3	3
2009-01-18	Standard Size	none		
2009-01-19	Standard Size	none		
2009-01-20	Standard Size	2	6	1
2009-01-21	Standard Size	none		
2009-01-22	Standard Size	none		
2009-01-23	Standard Size	none		
2009-01-24	Standard Size	none		
2009-01-25	Standard Size	none		
2009-01-26	Standard Size	1	5	5
2009-01-27	Standard Size	none		
2009-01-29	Standard Size	1	1	1
2009-02-01	Standard Size	none		
2009-02-03	Standard Size	3	15	5
2009-02-04	Standard Size	none		
2009-02-05	Standard Size	none		
2009-02-09	Standard Size	2	10	5
2009-02-12	Standard Size	6	19	5
2009-02-18	Standard Size	15	38	5
2009-03-02	Standard Size	42	141	1
2009-03-11	Standard Size	57	197	11
2009-03-17	Standard Size	106	378	5
2009-03-19	Standard Size	151	567	5
2009-03-22	Standard Size	257	961	10
2009-03-22	Standard Size	same	same	5
2009-04-12	Standard Size	553	2386	17
2009-04-12	Small Size	116	395	5
2009-04-22	Standard Size	634	2962	17
2009-04-22	Small Size	150	531	5
2009-06-24	Standard Size	720	3612	15
2009-06-29	Small Size	251	984	5
2009-09-23	Standard Size	893	4128	12
2009-10-22	Standard Size	537	2223	5
2009-10-25	Standard Size	356	1423	4
2009-11-12	Standard Size	114	467	5

				_
2009-11-14	Standard Size	73	303	5
2009-11-24	Standard Size	29	103	5
2009-11-26	Standard Size	10	35	5
2009-11-27	Standard Size	8	34	5
2009-11-28	Standard Size	4	17	5
2009-11-29	Standard Size	4	17	2
2009-11-30	Standard Size	none		
2009-12-04	Standard Size	3	12	5
2009-12-05	Standard Size	none		
2009-12-06	Standard Size	none		
2009-12-08	Standard Size	3	13	5
2009-12-09	Standard Size	2	8	5
2009-12-10	Standard Size	2	4	3
2009-12-11	Standard Size	4	6	1
2009-12-16	Standard Size	11	42	12
2009-12-24	Standard Size	11	37	5
2009-12-25	Standard Size	6	16	1
2009-12-26	Standard Size	5	13	5
2009-12-27	Standard Size	4	16	5
2009-12-28	Standard Size	3	7	1
2009-12-29	Standard Size	none		
2009-12-30	Standard Size	none		

Overall: 1440 applications competing for 66 launch opportunities.

### Standard Size Trips

		# of Dates Requested			
			May-Aug		Nov-Feb
	1	628	152	497	79
	2	111	52	132	30
	3	87	25	91	26
	4	63	26	70	9
	5	663	363	795	184
	6	1	1	2	
	7	10	4	8	1
	8	4	4	4	
Chances	9	23	12	32	3
	10	46	10	24	
	11	29	12	20	
	12	23	13	22	1
	13	18	11	21	2
	14	10	3	12	2
	15	9	8	15	1
	16	25	9	21	
	17	23	9	17	
	18	1			
	19			1	
	22		1		
	23		2	1	
	25	2			
	40			1	
	42		1		
	44	4	2		

•		# of Dates Awarded			
		Mar-Apr	May-Aug	Sep-Oct	Nov-Feb
	1	1			5
	2				1
	3				2
	4			1	
	5	3		1	19
	6				
	7				
	8				
Chances	9				
	10	1			
	11	1			
	12			1	1
	13				
	14				
	15		1		
	16				
	17	2			
	18				
	16				
	16				
	17				
:	25				
:	25				
:	25				
	44				

# Small Size Trips

Chances

		# of Dates Requested			
		Mar-Apr	May-Aug	Sep-Oct	Nov-Feb
	1	108	66		
	2	11	19		
	3	20	12		
	4	13	9		
	5	98	131		
	7	1			
	8		2		
Chances	9		3		
	10	6	4		
	11	3	1		
	14	2	1		
	15		3		
	16	2			
	17	2			

		# of Dates	Awarded	
	Mar-Apr	May-Aug	Sep-Oct	Nov-Feb
1				
2				
3				
4				
5	2	1		
7				
8				
9				
10				
11				
14				
15				
16				
17				

#### How to Read the Tables

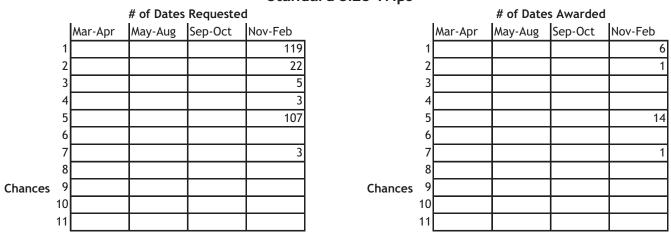
If your application had 22 chances in the lottery, then you listed only 1 date on your application (a May-August date), and you did not win a launch in this lottery.

# Grand Canyon National Park -- River Permits Office Statistics from 2009 Follow-up Lottery run on August 5, 2008

Launch Date	Size	Number of applications listing this date	Total chances from all applications that listed this date	The application that won this date had this many chances
2009-01-06	Standard Size	8	24	5
2009-01-07	Standard Size	3	7	5
2009-01-08	Standard Size	4	12	1
2009-01-09	Standard Size	4	8	1
2009-01-10	Standard Size	3	7	none
2009-01-11	Standard Size	6	19	5
2009-01-18	Standard Size	1	5	none
2009-01-19	Standard Size	1	1	1
2009-01-21	Standard Size	0	0	none
2009-01-22	Standard Size	3	13	5
2009-01-23	Standard Size	1	5	none
2009-01-24	Standard Size	1	5	none
2009-01-25	Standard Size	1	1	1
2009-01-27	Standard Size	4	16	5
2009-01-29	Standard Size	14	30	5
2009-01-31	Standard Size	12	16	1
2009-02-01	Standard Size	18	37	7
2009-02-04	Standard Size	23	57	1
2009-02-05	Standard Size	26	63	5
2009-12-05	Standard Size	27	81	2
2009-12-06	Standard Size	23	75	5
2009-12-08	Standard Size	22	69	5
2009-12-09	Standard Size	21	66	5
2009-12-25	Standard Size	10	36	5
2009-12-28	Standard Size	8	32	5
2009-12-29	Standard Size	9	37	5
2009-12-30	Standard Size	9	24	5

Overall: 64 applications competing for 27 launch opportunities.

Note: higher priority on their applications.



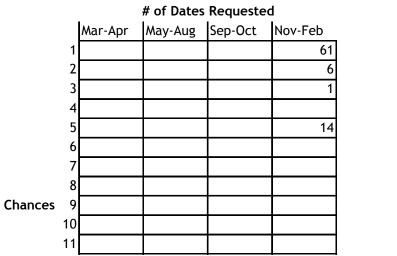
# Grand Canyon National Park -- River Permits Office Statistics from 2009 Follow-up Lottery run on September 3, 2008

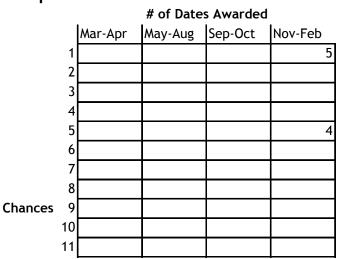
Launch Date	Size	Number of applications listing this date	Total chances from all applications that listed this date	The application that won this date had this many chances
01-06-2009	Standard Size	1	1	1
01-07-2009	Standard Size	1	1	None
01-08-2009	Standard Size	2	6	5
01-09-2009	Standard Size	1	1	None
01-10-2009	Standard Size	1	1	None
01-11-2009	Standard Size	0	0	None
01-18-2009	Standard Size	0	0	None
01-21-2009	Standard Size	0	0	None
01-22-2009	Standard Size	2	7	5
01-23-2009	Standard Size	7	7	1
01-24-2009	Standard Size	9	10	1
01-31-2009	Standard Size	11	12	1
02-04-2009	Standard Size	18	31	1
02-05-2009	Standard Size	19	32	5
12-28-2009	Standard Size	10	37	5

Overall: 29 applications competing for 15 launch opportunities.

Note: If there were applications for a date but no winners, it means all applicants for that date won other dates of higher priority on their applications.

#### Comparing Chances and # of Dates Requested to # of Dates Awarded



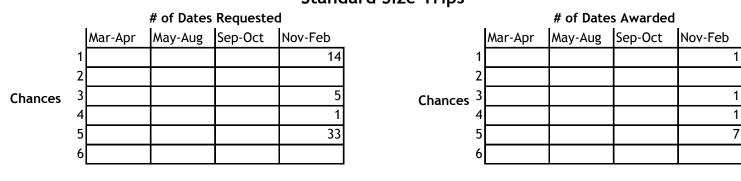


# Grand Canyon National Park -- River Permits Office Statistics from 2009 Follow-up Lottery run on October 7, 2008

Launch Date	Size	Number of applications listing this date	Total chances from all applications that listed this date	The application that won this date had this many chances
01-01-2009	Standard Size	6	24	5
01-06-2009	Standard Size	10	40	5
01-07-2009	Standard Size	9	39	5
01-09-2009	Standard Size	5	24	4
01-10-2009	Standard Size	4	20	5
01-11-2009	Standard Size	5	15	5
01-18-2009	Standard Size	4	12	5
01-21-2009	Standard Size	3	7	5
01-22-2009	Standard Size	3	7	1
01-24-2009	Standard Size	4	10	3

Overall: 15 applications competing for 10 launch opportunities.

### Comparing Chances and # of Dates Requested to # of Dates Awarded



# Grand Canyon National Park -- River Permits Office Statistics from 2009 Follow-up Lottery run on October 15, 2008

Launch Date	Size	Number of applications listing this date	Total chances from all applications that listed this date	The application that won this date had this many chances
01-01-2009	Standard Size	0	0	n/a
01-09-2009	Standard Size	0	0	n/a
01-11-2009	Standard Size	1	1	n/a
01-18-2009	Standard Size	0	0	n/a
01-21-2009	Standard Size	1	1	n/a
01-22-2009	Standard Size	1	1	n/a
01-24-2009	Standard Size	1	1	1
02-06-2009	Standard Size	5	17	5

- Overall: 5 applications competing for 8 launch opportunities.
  - Note: If there were applications for a date but no winners, it means all applicants for that date won other dates of higher priority on their applications.

# Comparing Chances and # of Dates Requested to # of Dates Awarded

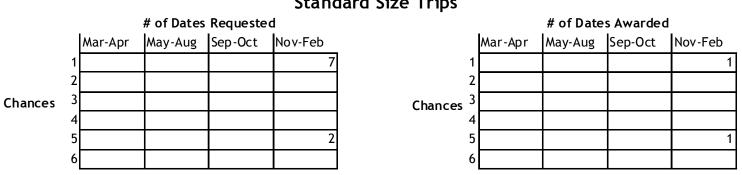
# of Dates Requested				# of Dates Awarded					
	Mar-Apr	May-Aug	Sep-Oct	Nov-Feb		Mar-Apr	May-Aug	Sep-Oct	Nov-Feb
1	1			6	1				1
	2				2				
Chances	3				Chances <sup>3</sup>				
	4				4				
	5			3	5				1
	6				6				

# Grand Canyon National Park -- River Permits Office Statistics from 2009 Follow-up Lottery run on October 27, 2008

Launch Date	Size	Number of applications listing this date	Total chances from all applications that listed this date	The application that won this date had this many chances
01-01-2009	Standard Size	0	0	n/a
01-03-2009	Standard Size	0	0	n/a
01-05-2009	Standard Size	1	1	n/a
01-09-2009	Standard Size	1	1	n/a
01-11-2009	Standard Size	0	0	n/a
01-18-2009	Standard Size	1	1	n/a
01-21-2009	Standard Size	1	1	1
01-22-2009	Standard Size	0	0	n/a
02-06-2009	Standard Size	5	13	5

- Overall: 5 applications competing for 9 launch opportunities.
  - Note: If there were applications for a date but no winners, it means all applicants for that date won other dates of higher priority on their applications.

#### Comparing Chances and # of Dates Requested to # of Dates Awarded

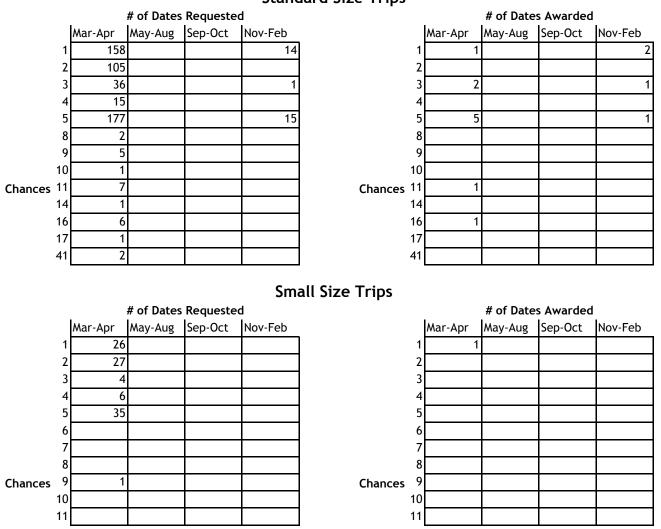


# Grand Canyon National Park -- River Permits Office Statistics from 2009 Follow-up Lottery run on January 13, 2009

Launch Date	Size	Number of applications listing this date	Total chances from all applications that listed this date	The application that won this date had this many chances
2009-02-02	Standard Size	0	0	None
2009-02-07	Standard Size	0	0	None
2009-02-11	Standard Size	0	0	None
2009-02-13	Standard Size	0	0	None
2009-02-15	Standard Size	0	0	None
2009-02-16	Standard Size	0	0	None
2009-02-18	Standard Size	0	0	None
2009-02-19	Standard Size	2	6	1
2009-02-23	Standard Size	3	7	5
2009-02-25	Standard Size	4	12	1
2009-03-03	Standard Size	7	16	5
2009-03-13	Standard Size	13	33	5
2009-03-15	Standard Size	12	23	1
2009-03-18	Standard Size	14	31	3
2009-03-21	Standard Size	20	50	5
2009-03-22	Standard Size	37	129	5
2009-03-23	Standard Size	53	181	16
2009-03-28	Standard Size	73	249	11
2009-04-02	Small Size	99	300	1
2009-04-06	Standard Size	119	443	3
2009-04-22	Standard Size	168	623	5
2009-11-30	Standard Size	21	67	3

Overall: 246 applications competing for 22 launch opportunities.

Note: higher priority on their applications.

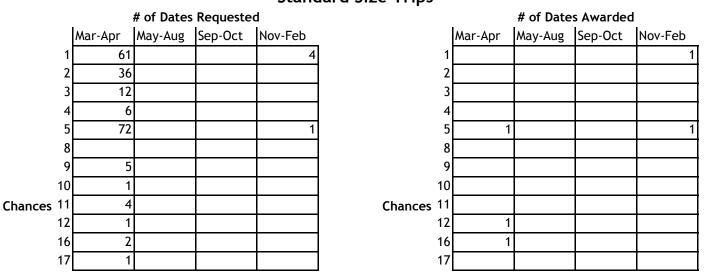


# Grand Canyon National Park -- River Permits Office Statistics from 2009 Follow-up Lottery run on January 21, 2009

Launch Date	Size	Number of applications listing this date	Total chances from all applications that listed this date	The application that won this date had this many chances
2009-02-07	Standard Size	1	5	5
2009-02-11	Standard Size	1	1	1
2009-02-13	Standard Size	1	1	None
2009-02-15	Standard Size	1	1	None
2009-02-16	Standard Size	1	1	None
2009-02-18	Standard Size	0	0	None
2009-03-07	Standard Size	15	61	16
2009-03-15	Standard Size	32	115	5
2009-04-06	Small Size	106	350	5
2009-04-20	Standard Size	155	551	12
2009-04-28	Small Size	142	476	5

Overall: 208 applications competing for 11 launch opportunities.

Note: higher priority on their applications.



#### **Standard Size Trips**

#### Small Size Trips

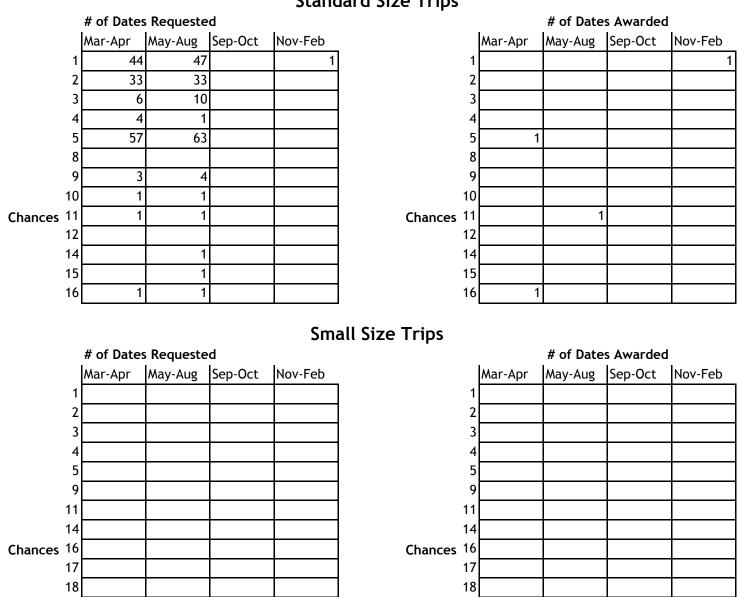
	# of Dates Requested					
	Mar-Apr	May-Aug	Sep-Oct	Nov-Feb		
1	78					
2	41					
3	18					
4	9					
5	92					
9	4					
11	3					
14	1					
Chances 16	1					
17	1					
18						

•	# of Dates Awarded					
	Mar-Apr	May-Aug	Sep-Oct	Nov-Feb		
1						
2						
3						
4						
5	2					
9						
11						
14						
Chances 16						
17						
18						

# Grand Canyon National Park -- River Permits Office Statistics from 2009 Follow-up Lottery run on January 30, 2009

Launch Date	Size	Number of applications listing this date	Total chances from all applications that listed this date	The application that won this date had this many chances
2009-02-23	Standard Size	1	1	1
2009-03-22	Standard Size	26	76	5
2009-04-17	Standard Size	124	417	16
2009-05-02	Standard Size	163	564	11

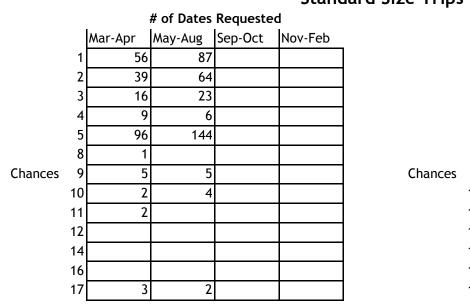
Overall: 184 applications competing for 4 launch opportunities.



## Grand Canyon National Park -- River Permits Office Statistics from 2009 Follow-up Lottery run on February 13, 2009

Launch Date	Size	Number of applications listing this date	Total chances from all applications that listed this date	The application that won this date had this many chances
2009-03-03	Standard Size	0	0	None
2009-03-16	Standard Size	0	0	None
2009-03-22	Standard Size	13	47	5
2009-04-14	Standard Size	89	325	5
2009-04-21	Standard Size	127	472	5
2009-04-24	Small Size	126	426	2
2009-05-04	Small Size	156	524	5
2009-05-05	Standard Size	180	610	2
2009-05-07	Standard Size	155	537	1
2009-05-18	Small Size	137	476	5

Overall: 293 applications competing for 10 launch opportunities.



# Standard Size Trips

			# of Dates	s Awarded	
		Mar-Apr	May-Aug	Sep-Oct	Nov-Feb
	1		1		
	2		1		
	3				
	4				
	5	3			
	8				
ances	9				
	10				
	11				
	12				
	14				
	16				
	17				

#### Small Size Trips

Chances

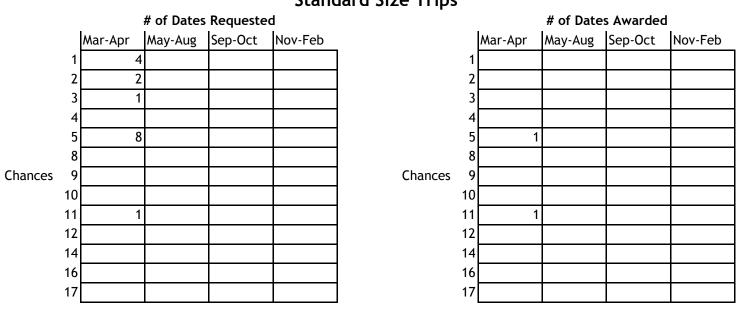
		# of Dates Requested					
		Mar-Apr	May-Aug	Sep-Oct	Nov-Feb		
	1	33	77				
	2	21	49				
	3	10	21				
	4	4	4				
	5	54	136				
Chances	8	1					
	9	3	2				
	10		2				
	14		2				
	17						
	18						

# of Dates Awarded May-Aug Sep-Oct Mar-Apr Nov-Feb 1 2 1 3 4 5 2 8 9 10 14 17 18

## Grand Canyon National Park -- River Permits Office Statistics from 2009 Follow-up Lottery run on February 19, 2009

Launch Date	Size	Number of applications listing this date	Total chances from all applications that listed this date	The application that won this date had this many chances
2009-03-03	Standard Size	6	23	5
2009-03-16	Standard Size	11	40	11
2009-05-12	Small Size	172	545	5
2009-05-18	Small Size	170	535	5
2009-05-22	Small Size	160	497	9

Overall: 198 applications competing for 5 launch opportunities.



# Standard Size Trips

#### Small Size Trips

Chances

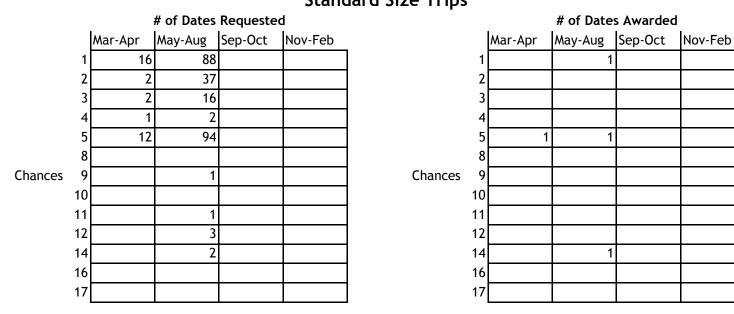
		# of Dates Requested			
		Mar-Apr	May-Aug	Sep-Oct	Nov-Feb
	1		167		
	2		78		
	3		44		
	4		7		
	5		195		
Chances	8		1		
	9		4		
	11		3		
	14		3		
	17				
	18				

	# of Dates Awarded						
	Mar-Apr	May-Aug	Sep-Oct	Nov-Feb			
1							
2							
3							
4							
5		2					
8							
9		1					
11							
14							
17							
18							

## Grand Canyon National Park -- River Permits Office Statistics from 2009 Follow-up Lottery run on April 3, 2009

Launch Date	Size	Number of applications listing this date	Total chances from all applications that listed this date	The application that won this date had this many chances
2009-04-18	Small Size	24	75	3
2009-04-25	Standard Size	33	90	5
2009-05-16	Standard Size	85	252	5
2009-05-18	Small Size	103	309	5
2009-05-20	Standard Size	77	245	14
2009-05-24	Small Size	105	333	5
2009-05-29	Standard Size	82	275	1

Overall: 156 applications competing for 7 launch opportunities.



#### Standard Size Trips

#### **Small Size Trips**

Chances

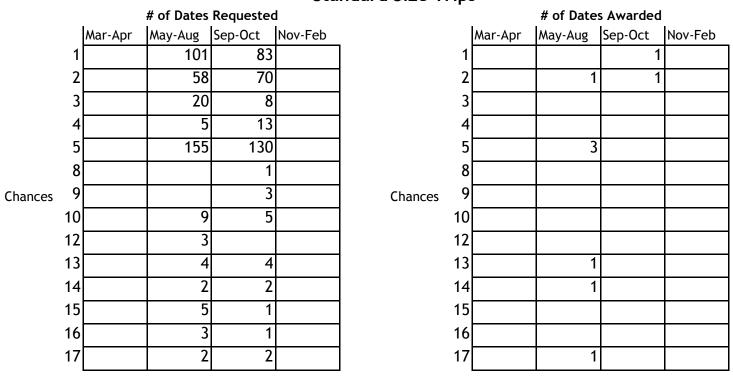
		# of Dates Requested				
		Mar-Apr	May-Aug	Sep-Oct	Nov-Feb	
	1	9	75			
	2	2	31			
	3	1	12			
	4	1	1			
	5	11	86			
Chances	7					
	8					
	9					
	10					
	11		1			
	12		2			

# of Dates Awarded May-Aug Sep-Oct Nov-Feb Mar-Apr 1 2 3 1 4 5 2 7 8 9 10 11 12

# Grand Canyon National Park -- River Permits Office Statistics from 2009 Follow-up Lottery run on April 10, 2009

Launch Date	Size	Number of applications listing this date	Total chances from all applications that listed this date	The application that won this date had this many chances
2009-06-02	Standard Size	57	224	5
2009-06-05	Small Size	70	252	5
2009-06-07	Small Size	61	225	5
2009-06-10	Standard Size	51	194	5
2009-06-11	Standard Size	48	202	14
2009-06-13	Small Size	60	206	5
2009-06-14	Standard Size	50	181	2
2009-06-19	Standard Size	49	213	17
2009-06-27	Standard Size	57	209	13
2009-06-29	Standard Size	55	212	5
2009-07-03	Small Size	81	282	5
2009-10-03	Standard Size	198	743	1
2009-10-24	Standard Size	125	436	2

Overall: 362 applications competing for 13 launch opportunities.



### **Standard Size Trips**

### Small Size Trips

Chances

		# of Dates Requested				
		Mar-Apr	May-Aug	Sep-Oct	Nov-Feb	
	1		72			
	2		38			
Chances	3		15			
	4		5			
	5		136			
	12		6			

	# of Dates Awarded						
	Mar-Apr	May-Aug	Sep-Oct	Nov-Feb			
1							
2							
3							
4							
5		4					
12							

# Grand Canyon National Park -- River Permits Office Statistics from 2009 Follow-up Lottery run on April 29, 2009

Launch Date	Size	Number of applications listing this date	Total chances from all applications that listed this date	The application that won this date had this many chances
2009-05-25	Standard Size	31	89	5
2009-06-09	Small Size	48	186	2
2009-06-22	Standard Size	38	125	5
2009-07-01	Small Size	63	221	5
2009-07-03	Small Size	59	187	1
2009-07-03	Standard Size	43	145	5
2009-07-10	Standard Size	51	168	5
2009-07-19	Small Size	63	231	5
2009-07-28	Standard Size	64	226	5

Overall: 151 applications competing for 9 launch opportunities.

		# of Dates Requested				
		Mar-Apr	May-Aug	Sep-Oct	Nov-Feb	
	1		67			
	2		41			
	3		23			
	4		2			
	5		83			
	8		1			
Chances	9		3			
	10		5			
	12		1			
	15		1			

### Standard Size Trips

	•	# of Dates Awarded			
		Mar-Apr	May-Aug	Sep-Oct	Nov-Feb
	1				
	2				
	3				
	4				
	5		5		
	8				
Chances	9				
	10				
	12				
	15				

### Small Size Trips

#### # of Dates Requested Sep-Oct Nov-Feb Mar-Apr May-Aug 66 1 2 32 3 17 Chances 5 108 9 6 2 10 2 15

Chances

	# of Dates Awarded							
	Mar-Apr	May-Aug	Sep-Oct	Nov-Feb				
1		1						
2		1						
3								
5		2						
9								
10								
15								

# Grand Canyon National Park -- River Permits Office Statistics from 2009 Follow-up Lottery run on May 14, 2009

Launch Date	Size	Number of applications listing this date	Total chances from all applications that listed this date	The application that won this date had this many chances
6/5/2009	Small Size	25	78	1
6/9/2009	Small Size	25	67	5
7/1/2009	Small Size	36	120	5
7/3/2009	Small Size	35	116	2
7/23/2009	Standard Size	45	152	1
7/25/2009	Small Size	40	140	5
7/28/2009	Small Size	38	136	5
7/28/2009	Standard Size	44	180	11
8/1/2009	Standard Size	50	191	10
8/2/2009	Small Size	52	165	2
8/4/2009	Small Size	58	182	5
8/5/2009	Standard Size	58	204	3
8/12/2009	Small Size	65	185	2
8/14/2009	Small Size	64	190	5

Overall: 168 applications competing for 14 launch opportunities.

	# of Dates Requested					
		Mar-Apr	May-Aug	Sep-Oct	Nov-Feb	
	1		56			
	2		34			
	3		10			
	5		85			
	10		5			
	11		3			
Chances	12		1			
	14		2			
	25		1			

### Standard Size Trips

	•	# of Dates Awarded				
		Mar-Apr	May-Aug	Sep-Oct	Nov-Feb	
	1		1			
	2					
	3		1			
	5					
	10		1			
	11		1			
Chances	12					
	14					
	25					

### Small Size Trips

Chances

		# of Dates Requested				
		Mar-Apr	May-Aug	Sep-Oct	Nov-Feb	
	1		129			
	2		91			
Chances	3		13	1		
	4		7			
	5		196			
	10		1			
	11		1			

	# of Dates Awarded						
	Mar-Apr	May-Aug	Sep-Oct	Nov-Feb			
1		1					
2		3					
3							
4							
5		6					
10							
11							

# Grand Canyon National Park -- River Permits Office Statistics from 2009 Follow-up Lottery run on June 3, 2009

Launch Date	Size	Number of applications listing this date	Total chances from all applications that listed this date	The application that won this date had this many chances
7/23/2009	Standard Size	42	180	5
8/4/2009	Small Size	55	198	5
8/5/2009	Standard Size	47	172	2
8/11/2009	Standard Size	57	196	5
8/20/2009	Small Size	78	273	5
8/25/2009	Standard Size	68	216	5
9/21/2009	Standard Size	199	784	5

Overall: 274 applications competing for 7 launch opportunities.

					50		PS				
			# of Dates	Requeste	d			# of Dates Awarded			
	/	Mar-Apr	May-Aug	Sep-Oct	Nov-Feb			Mar-Apr	May-Aug	Sep-Oct	Nov-Feb
	1		70	52			1				
	2		17	27			2		1		
	3		6	15			3				
	4		4	5			4				
	5		110	84			5		3	1	
	8		2	2			8				
	9			3			9				
	10		3	3			10				
	13			3			13				
Chances	14		1			Chances	14				
	16		1	4			16				
	17			1		]	17				

#### Standard Size Trips

### Small Size Trips

			# of Dates		
		Mar-Apr	May-Aug	Sep-Oct	Nov-Feb
	1		43		
	2		11		
Chances	3		3		
	4		3		
	5		71		
	14		1		
	16		1		

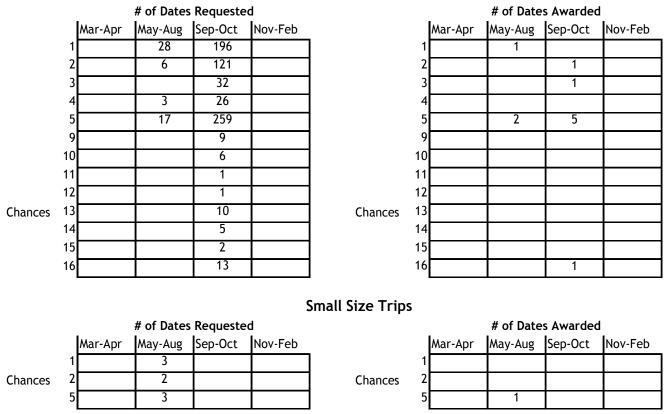
			# of Dates	s Awarded	
		Mar-Apr	May-Aug	Sep-Oct	Nov-Feb
	1				
	2				
Chances	3				
	4				
	5		2		
	14				
	16				

### Grand Canyon National Park -- River Permits Office Statistics from 2009 Follow-up Lottery run on July 23, 2009

Launch Date	Size	Number of applications listing this date	Total chances from all applications that listed this date	The application that won this date had this many chances
7/28/2009	Small Size	8	22	5
8/25/2009	Standard Size	14	35	1
8/26/2009	Standard Size	18	47	5
8/28/2009	Standard Size	22	55	5
9/5/2009	Standard Size	32	104	3
9/9/2009	Standard Size	39	154	16
9/14/2009	Standard Size	70	300	5
9/15/2009	Standard Size	88	363	5
9/21/2009	Standard Size	125	466	5
9/27/2009	Standard Size	124	446	5
10/9/2009	Standard Size	133	493	5
10/27/2009	Standard Size	70	209	2

Overall: 218 applications competing for 12 launch opportunities.

### Comparing Chances and # of Dates Requested to # of Dates Awarded

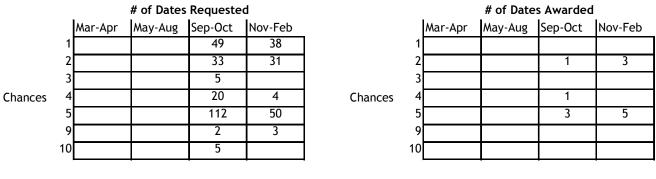


310	Statistics from 2009 Follow-up Lottery run off August 20, 2009									
Launch Date	Size	Number of applications listing this date	Total chances from all applications that listed this date	The application that won this date had this many chances						
2009-08-30	Small Size	7	34	5						
2009-09-20	Standard Size	30	108	5						
2009-10-16	Standard Size	52	194	2						
2009-10-26	Standard Size	44	158	5						
2009-10-27	Standard Size	48	182	4						
2009-10-28	Standard Size	52	196	5						
2009-11-01	Standard Size	25	79	2						
2009-11-02	Standard Size	21	74	5						
2009-11-04	Standard Size	24	81	5						
2009-11-06	Standard Size	19	60	5						
2009-11-14	Standard Size	12	31	2						
2009-11-17	Standard Size	12	38	5						
2009-11-30	Standard Size	6	11	2						
2009-12-05	Standard Size	7	19	5						

### Grand Canyon National Park -- River Permits Office Statistics from 2009 Follow-up Lottery run on August 20, 2009

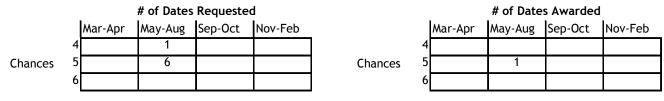
Overall: 97 applications competing for 14 launch opportunities.

### Comparing Chances and # of Dates Requested to # of Dates Awarded



#### Standard Size Trips

#### **Small Size Trips**

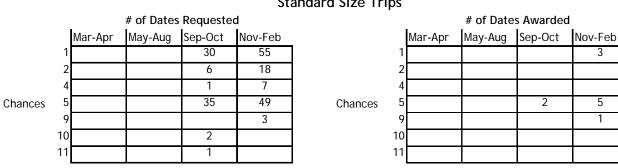


# Grand Canyon National Park -- River Permits Office Statistics from 2009 Follow-up Lottery run on September 3, 2009

		Number of applications	Total chances from all applications that listed	The application that won this date
Launch Date	Size	listing this date	this date	had this many chances
2009-09-22	Standard Size	29	102	5
2009-10-09	Standard Size	46	150	5
2009-11-02	Standard Size	27	81	5
2009-11-09	Standard Size	19	47	1
2009-11-11	Standard Size	18	53	9
2009-11-13	Standard Size	17	58	5
2009-11-14	Standard Size	14	32	1
2009-11-23	Standard Size	10	36	5
2009-11-26	Standard Size	10	29	1
2009-11-30	Standard Size	12	34	5
2009-12-31	Standard Size	5	21	5

Overall: 84 applications competing for 11 launch opportunities.

#### Comparing Chances and # of Dates Requested to # of Dates Awarded



### Grand Canyon National Park -- River Permits Office Statistics from 2009 Follow-up Lottery run on October 2, 2009

Lau	unch Date	Size	Number of applications listing this date	Total chances from all applications that listed this date	The application that won this date had this many chances
20	009-12-31	Standard Size	5	13	1

Overall: 5 applications competing for 1 launch opportunity.

#### Comparing Chances and # of Dates Requested to # of Dates Awarded

				s Requeste					# of Date	es Awardeo	1
		Mar-Apr	May-Aug	Sep-Oct	Nov-Feb			Mar-Apr	May-Aug	Sep-Oct	Nov-Feb
	1			3			1			1	
	2						2				
	4						4				
Chances	5			2		Chances	5				
	9						9				
1	10						10				
	11						11				

# Grand Canyon National Park -- River Permits Office Statistics from 2009 Follow-up Lottery run on October 8, 2009

Launch Date	Size	Number of applications listing this date	Total chances from all applications that listed this date	The application that won this date had this many chances
11/1/2009	Standard Size	6	15	5
11/1/2009	Stanuaru Size	0	15	5
11/18/2009	Standard Size	6	15	5
11/21/2009	Standard Size	2	7	2
11/23/2009	Standard Size	5	14	1
11/30/2009	Standard Size	1	2	None
12/2/2009	Standard Size	0	0	None
12/4/2009	Standard Size	3	3	1
12/6/2009	Standard Size	1	1	None
12/8/2009	Standard Size	3	7	1
12/12/2009	Standard Size	3	7	None
12/15/2009	Standard Size	4	15	5
12/22/2009	Standard Size	5	20	5
12/31/2009	Standard Size	3	11	5

Overall: 16 applications competing for 13 launch opportunity.

### Comparing Chances and # of Dates Requested to # of Dates Awarded

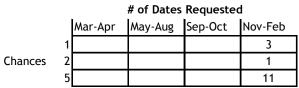
			s Requeste			# of Dates Awarded			
	Mar-Apr	May-Aug	Sep-Oct	Nov-Feb		Mar-Apr	May-Aug	Sep-Oct	Nov-Feb
	1			19		1			3
	2			5		2			1
	4			2		4			
Chances	5			16	Chances	5			5
	6					6			

# Grand Canyon National Park -- River Permits Office Statistics from 2009 Follow-up Lottery run on November 5, 2009

Launch Date	Size	Number of applications listing this date	Total chances from all applications that listed this date	The application that won this date had this many chances
11/25/2009	Standard Size	0	0	None
11/30/2009	Standard Size	1	5	None
12/2/2009	Standard Size	1	5	None
12/4/2009	Standard Size	1	5	5
12/6/2009	Standard Size	2	10	None
12/8/2009	Standard Size	2	10	5
12/12/2009	Standard Size	1	5	None
12/16/2009	Standard Size	2	6	1
12/29/2009	Standard Size	3	11	5
12/30/2009	Standard Size	2	3	2

Overall: 6 applications competing for 10 launch opportunities.

### Comparing Chances and # of Dates Requested to # of Dates Awarded



	# of Dates Awarded								
	Mar-Apr	May-Aug	Sep-Oct	Nov-Feb					
1				1					
2				1					
5				3					

# Grand Canyon National Park -- River Permits Office Statistics from 2009 Follow-up Lottery run on November 17, 2009

Launch Date	Size	Number of applications listing this date	Total chances from all applications that listed this date	The application that won this date had this many chances
11/25/2009	Standard Size	0	0	

There were no applications for this date.

### Grand Canyon National Park -- River Permits Office Statistics from 2009 Follow-up Lottery run on November 19, 2009

Launch Date	Size	Number of applications listing this date	Total chances from all applications that listed this date	The application that won this date had this many chances
12/2/2009	Standard Size	0	0	None
12/4/2009	Standard Size	0	0	None
12/6/2009	Standard Size	1	1	None
12/8/2009	Standard Size	2	6	None
12/12/2009	Standard Size	2	6	None

Overall: 2 applications competing for 7 launch opportunities.

### Comparing Chances and # of Dates Requested to # of Dates Awarded

